MIT OpenCourseWare <u>http://ocw.mit.edu</u>

5.111 Principles of Chemical Science Fall 2008

For information about citing these materials or our Terms of Use, visit: http://ocw.mit.edu/terms.

#### 5.111 Lecture Summary #5

Readings for today: Section 1.3 (1.6 in 3<sup>rd</sup> ed) – Atomic Spectra, Section 1.7 up to equation 9b (1.5 up to eq. 8b in 3<sup>rd</sup> ed) – Wavefunctions and Energy Levels, Section 1.8 (1.7 in 3<sup>rd</sup> ed) – The Principle Quantum Number
Read for Lecture #6: Section 1.9 (1.8 in 3<sup>rd</sup> ed) – Atomic Orbitals.

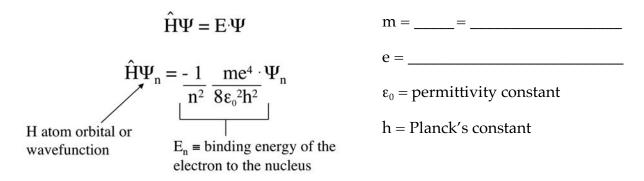
Assignment: Problem set #2 (due Session #8).

<b>Topics:</b>	The Hydrogen Atom
-	I. Binding energies of the electron to the nucleus $(H\Psi = \underline{E}\Psi)$
	II. Verification of hydrogen-atom energy levels
	A. Photon emission
	<b>B.</b> Photon absorption
	III. Wavefunctions (orbitals) for the hydrogen atom (H $\Psi$ = E $\Psi$ )

## THE HYDROGEN ATOM

## I. BINDING ENERGIES (E<sub>n</sub>) OF THE ELECTRON TO THE NUCLEUS

The Schrödinger equation for the H atom:



The constants in this equation are can be combined into a single constant:

$$\frac{\text{me}^4}{8\epsilon_0^2 h^2} = R_{\text{H}} = \text{Rydberg's constant} = \underline{\qquad}$$

The **binding energy**  $(E_n)$  of the electron to the nucleus for the **hydrogen atom**:

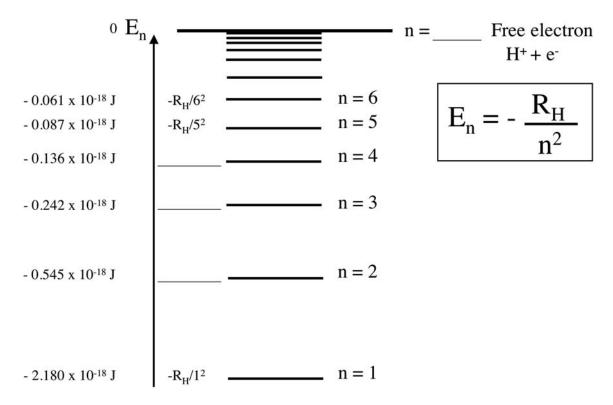
$$E_n = -\frac{1}{n^2} \frac{me^4}{8\epsilon_0^2 h^2} = -\frac{R_H}{n^2}$$

where n = \_\_\_\_\_ (an integer) = \_\_\_\_\_

## **KEY IDEA** Binding energies are quantized!

The principal quantum number, n, comes out of solving the Schrödinger equation.

Energy level diagram for the H atom

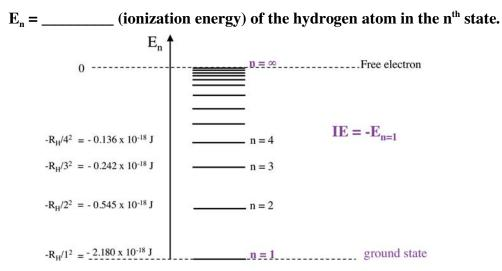


Note that all binding energies are negative. Negative energy means the electron is bound to the nucleus. At  $n=\infty$ ,  $E_n =$ \_\_\_\_. At  $n=\infty$ , the e<sup>-</sup> is free from the nucleus.

The lowest (most negative) energy is called the \_\_\_\_

- The ground state is the most stable state.
- The ground state is the n = 1 state.

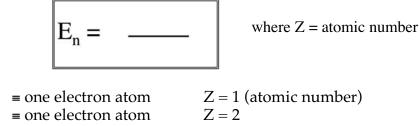
What is the physical significance of the binding energy, E<sub>n</sub>?



**Ionization energy** (IE) is the minimum energy required to remove an electron from the  $n^{th}$  state of a gaseous atom, molecule or ion. (Assume ground state (n=1), unless otherwise specified.)

- The IE for a hydrogen atom in the ground state = \_\_\_\_\_\_ J. This means if you put that amount of energy into a hydrogen atom in its ground state, the electron is no longer bound to the nucleus.
- The IE for a hydrogen atom in the n = 2 (first excited state) is \_\_\_\_\_\_ J.
- The IE of a hydrogen atom in the **third** excited state (n = \_\_\_) is \_\_\_\_\_\_ J.

# The following equation describes the binding energy for any one-electron atom (including ions):



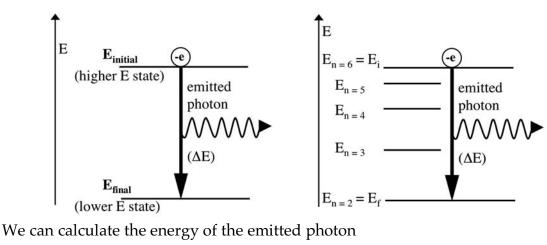
 $He^+$ = one electron atomZ = 2 $Li^{2+}$ = one electron atom $Z = \_$  $Tb^{64+}$ = one electron atom $Z = \_$ 

# **II. VERIFICATION OF HYDROGEN ATOM ENERGY LEVELS**

## A. PHOTON EMISSION

Η

Photon emission occurs when an excited H atom relaxes to a lower E state. As the electron transitions from the higher to the lower E state, a photon is emitted with the of the energy difference between the two states.

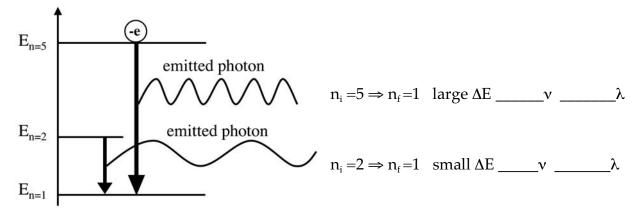




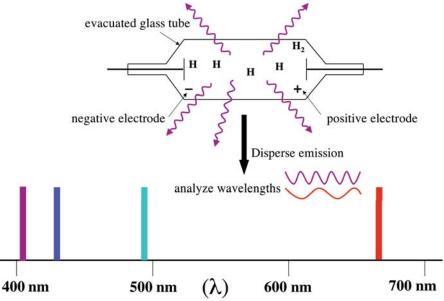
Since we can calculate the energy of the emitted photon, we can also calculate the frequency (v) using  $\Delta E = hv$ .

v = \_\_\_\_\_ v = \_\_\_\_\_

Consider the relationship between E,  $\lambda$ , and v for any emitted photon:



**Demonstration:** Observing spectral lines from the visible spectrum of atomic hydrogen.



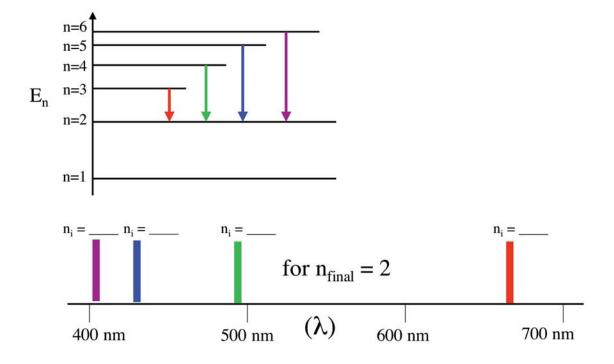
We are far from the first to observe these lines from atomic hydrogen!

**1885 J.J. Balmer observed H atoms emit a series of lines** in the visible region whose frequencies can be described by a simple formula:

 $v = 3.29 \times 10^{15} \text{ s}^{-1} \left[ (1/4) - (1/n^2) \right]$  where n = 3, 4, 5...

The origin of this formula was not understood at the time, but we now know:

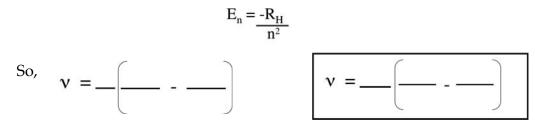
- The lines result from electron transitions with a final energy level of n = 2.
- The frequency values can be accurately calculated using the relationship E = hv.



For the visible lines in the spectrum of atomic hydrogen,  $E_f = E_{n=2}$ . We can calculate the predicted frequency and wavelength of these transitions.

$$\nu = \frac{E_i - E_f}{h}$$

and from the solution to the Schrödinger equation, we know



For  $n_f = 2$ , then

$$\nu = \frac{R_{\rm H}}{h} \left[ \frac{1}{n_{\rm i}^2} - \frac{1}{n_{\rm i}^2} \right]$$
 BALMER SERIES

 $\mathbf{R}_{\mathrm{H}}/\mathbf{h} = \mathfrak{R} = 3.29 \times 10^{15} \mathrm{ s}^{-1}$ , so this is the exact equation that Balmer came up with.

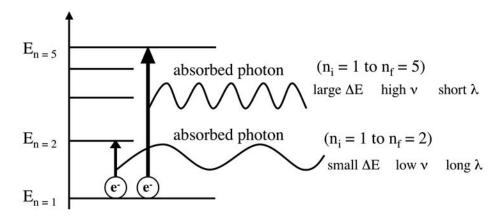
Once v is calculated for  $n_i = 3, 4, 5, 6...$  use  $\lambda = c/v$  to calculate  $\lambda$ .

Calculations for  $\lambda$  using this equation derived from values of  $E_n$  predicted by Schrödinger equation match the observed  $\lambda$  or  $\nu$  of emission to one part in 10<sup>8</sup>!

Transitions made to all final states from higher lying states. Named series include:

$n_{f} = 1$	Lyman series	
$n_f = 2$	Balmer series	visible range
$n_{f} = 3$	Paschen series	
$n_{f} = 4$	Brackett series	

### A. PHOTON ABSORPTION



The frequency of the light absorbed can be calculated using:

$$\nu = \frac{R_{\rm H}}{h} \left( \frac{1}{1} - \frac{1}{1} \right) \quad \text{For } n_{\rm f} > n_{\rm i}$$

**Note:** The energy, frequency, and wavelength of emitted or absorbed light should always be a **positive** number! The words absorption and emission indicate whether energy is being lost or gained.

 $n_f > n_i$  \_\_\_\_\_\_ - Electrons absorb energy causing them to go from a lower to a higher E level.

 $n_i > n_f$  \_\_\_\_\_\_ - Electrons emit energy causing them to go from a higher to a lower E level.

Let's do an example using the Rydberg formula:

*Calculate the wavelength of radiation emitted by a hydrogen atom when an electron makes a transition from the* n=3 *to the* n=2 *energy level.* 

=

$\nu =$	$\nu =$
From $\lambda v = c_r$	
$\lambda = \_\_\_= \_\_$	
$\lambda =$	=

The wavelength we solved for corresponds to the red line in the Balmer series. Light of this wavelength is emitted in the transition from n = 3 to n = 2. Light of this wavelength is absorbed in the transition of an electron from n = 2 to n = 3.

## **III. WAVEFUNCTIONS (ORBITALS) FOR THE HYDROGEN ATOM**

When solving  $H\Psi = E\Psi$ , the solutions are  $E_n$  and  $\Psi(r,\theta,\phi)$ .

 $\Psi(r,\theta,\phi) =$  stationary state wavefunction: time-independent In solutions for  $\Psi(r,\theta,\phi)$ , two new quantum numbers appear! A total of 3 quantum numbers are needed to describe a wavefunction in 3D.

- n = principal quantum number
   n = 1, 2, 3 ... ∞
   determines binding energy
- 2.  $\ell$  = angular momentum quantum number
  - $\ell = \frac{\ell}{\ell \text{ is related to n}}$ largest value of  $\ell = n 1$ determines angular momentum of e<sup>-</sup>
- 3. m = magnetic quantum number

m is related to  $\ell$ largest value is  $+\ell$ , smallest is  $-\ell$ determines behavior of atom in magnetic field