# chapter 1

review of vector analysis

Electromagnetic field theory is the study of forces between charged particles resulting in energy conversion or signal transmission and reception. These forces vary in magnitude and direction with time and throughout space so that the theory is a heavy user of vector, differential, and integral calculus. This chapter presents a brief review that highlights the essential mathematical tools needed throughout the text. We isolate the mathematical details here so that in later chapters most of our attention can be devoted to the applications of the mathematics rather than to its development. Additional mathematical material will be presented as needed throughout the text.

## **1-1 COORDINATE SYSTEMS**

A coordinate system is a way of uniquely specifying the location of any position in space with respect to a reference origin. Any point is defined by the intersection of three mutually perpendicular surfaces. The coordinate axes are then defined by the normals to these surfaces at the point. Of course the solution to any problem is always independent of the choice of coordinate system used, but by taking advantage of symmetry, computation can often be simplified by proper choice of coordinate description. In this text we only use the familiar rectangular (Cartesian), circular cylindrical, and spherical coordinate systems.

#### 1-1-1 Rectangular (Cartesian) Coordinates

The most common and often preferred coordinate system is defined by the intersection of three mutually perpendicular planes as shown in Figure 1-1a. Lines parallel to the lines of intersection between planes define the coordinate axes (x, y, z), where the x axis lies perpendicular to the plane of constant x, the y axis is perpendicular to the plane of constant y, and the z axis is perpendicular to the plane of constant z. Once an origin is selected with coordinate (0, 0, 0), any other point in the plane is found by specifying its x-directed, ydirected, and z-directed distances from this origin as shown for the coordinate points located in Figure 1-1b.

3

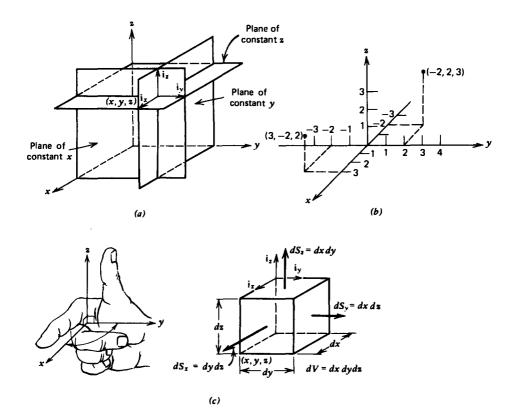


Figure 1-1 Cartesian coordinate system. (a) Intersection of three mutually perpendicular planes defines the Cartesian coordinates (x, y, z). (b) A point is located in space by specifying its x-, y- and z-directed distances from the origin. (c) Differential volume and surface area elements.

By convention, a right-handed coordinate system is always used whereby one curls the fingers of his or her right hand in the direction from x to y so that the forefinger is in the xdirection and the middle finger is in the y direction. The thumb then points in the z direction. This convention is necessary to remove directional ambiguities in theorems to be derived later.

Coordinate directions are represented by unit vectors  $i_x$ ,  $i_y$  and  $i_z$ , each of which has a unit length and points in the direction along one of the coordinate axes. Rectangular coordinates are often the simplest to use because the unit vectors always point in the same direction and do not change direction from point to point.

A rectangular differential volume is formed when one moves from a point (x, y, z) by an incremental distance dx, dy, and dz in each of the three coordinate directions as shown in Figure 1-1c. To distinguish surface elements we subscript the area element of each face with the coordinate perpendicular to the surface.

# 1-1-2 Circular Cylindrical Coordinates

The cylindrical coordinate system is convenient to use when there is a line of symmetry that is defined as the z axis. As shown in Figure 1-2a, any point in space is defined by the intersection of the three perpendicular surfaces of a circular cylinder of radius r, a plane at constant z, and a plane at constant angle  $\phi$  from the x axis.

The unit vectors  $\mathbf{i}_r$ ,  $\mathbf{i}_{\phi}$  and  $\mathbf{i}_z$  are perpendicular to each of these surfaces. The direction of  $\mathbf{i}_z$  is independent of position, but unlike the rectangular unit vectors the direction of  $\mathbf{i}_r$  and  $\mathbf{i}_{\phi}$  change with the angle  $\phi$  as illustrated in Figure 1-2b. For instance, when  $\phi = 0$  then  $\mathbf{i}_r = \mathbf{i}_x$  and  $\mathbf{i}_{\phi} = \mathbf{i}_y$ , while if  $\phi = \pi/2$ , then  $\mathbf{i}_r = \mathbf{i}_x$  and  $\mathbf{i}_{\phi} = -\mathbf{i}_x$ .

By convention, the triplet  $(r, \phi, z)$  must form a righthanded coordinate system so that curling the fingers of the right hand from  $i_r$  to  $i_{\phi}$  puts the thumb in the z direction.

A section of differential size cylindrical volume, shown in Figure 1-2*c*, is formed when one moves from a point at coordinate (r,  $\phi$ , z) by an incremental distance *d*r, r  $d\phi$ , and *d*z in each of the three coordinate directions. The differential volume and surface areas now depend on the coordinate r as summarized in Table 1-1.

each geometry. The surface element is subscripted by the coordinate perpendicular to the surface						
CARTESIAN	CYLINDRICAL	SPHERICAL				

Table 1-1 Differential lengths, surface area, and volume elements for

CARTESIAN	CYLINDRICAL	SPHERICAL
$dl = dx i_x + dy i_y + dy$	$dz \mathbf{i}_{z} \mathbf{dl} = d\mathbf{r} \mathbf{i}_{r} + \mathbf{r} d\phi \mathbf{i}_{\phi} + d$	
$dS_x = dy dz$	$dS_r = r d\phi dz$	$+ r \sin \theta  d\phi  \mathbf{i}_{\phi}$ $dS_r = r^2 \sin \theta  d\theta  d\phi$
$dS_{y} = dx dz$	$dS_{\phi} = d\mathbf{r}  dz$	$dS_{\theta} = r \sin \theta  dr  d\phi$
$dS_z = dx  dy$	$dS_{z} = r dr d\phi$	$dS_{\phi} = r  dr  d\theta$ $dV = r^2 \sin \theta  dr  d\theta  d\phi$
$dV = d\mathbf{x}  d\mathbf{y}  dz$	$dV = r  dr  d\phi  dz$	$dV = r^2 \sin \theta  dr  d\theta  d\phi$

## 1-1-3 Spherical Coordinates

A spherical coordinate system is useful when there is a point of symmetry that is taken as the origin. In Figure 1-3*a* we see that the spherical coordinate  $(r, \theta, \phi)$  is obtained by the intersection of a sphere with radius *r*, a plane at constant

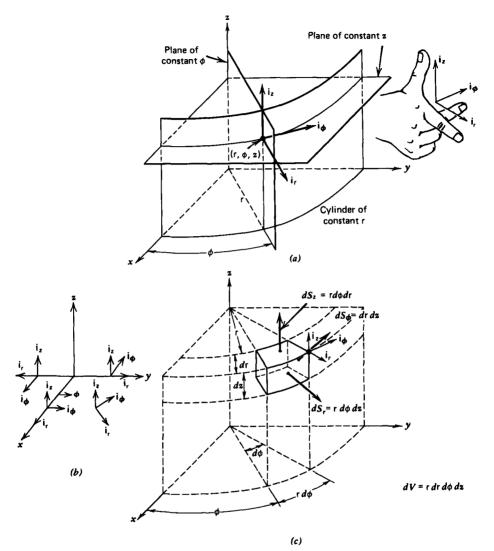


Figure 1-2 Circular cylindrical coordinate system. (a) Intersection of planes of constant z and  $\phi$  with a cylinder of constant radius r defines the coordinates (r,  $\phi$ , z). (b) The direction of the unit vectors  $\mathbf{i}_r$  and  $\mathbf{i}_{\phi}$  vary with the angle  $\phi$ . (c) Differential volume and surface area elements.

angle  $\phi$  from the x axis as defined for the cylindrical coordinate system, and a cone at angle  $\theta$  from the z axis. The unit vectors  $\mathbf{i}_r$ ,  $\mathbf{i}_{\theta}$  and  $\mathbf{i}_{\phi}$  are perpendicular to each of these surfaces and change direction from point to point. The triplet  $(r, \theta, \phi)$  must form a right-handed set of coordinates.

The differential-size spherical volume element formed by considering incremental displacements dr,  $r d\theta$ ,  $r \sin \theta d\phi$ 

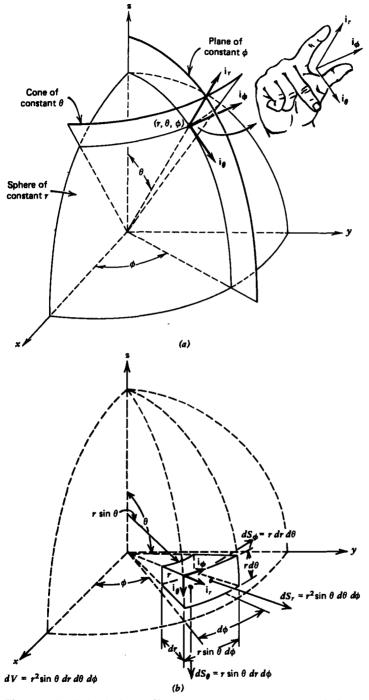


Figure 1-3 Spherical coordinate system. (a) Intersection of plane of constant angle  $\phi$  with cone of constant angle  $\theta$  and sphere of constant radius r defines the coordinates  $(r, \theta, \phi)$ . (b) Differential volume and surface area elements.

6

				-
CARTESIAN	_	CYLINDRICAL		SPHERICAL
x	≡	$r \cos \phi$	=	$r \sin \theta \cos \phi$
у	=	r sin $\phi$	=	$r \sin \theta \sin \phi$
	=	z	=	$r\cos\theta$
z i <sub>x</sub> i,	=	cos φ i <sub>r</sub> – sin φi <sub>φ</sub>	$=\sin\theta\cos\theta$	$\phi \mathbf{i}_r + \cos \theta \cos \phi \mathbf{i}_{\theta} - \sin \phi \mathbf{i}_{\phi}$
i,	=	$\sin \phi \mathbf{i}_r + \cos \phi \mathbf{i}_{\phi}$		$\phi \mathbf{i}_r + \cos \theta \sin \phi \mathbf{i}_{\theta} + \cos \phi \mathbf{i}_{\phi}$
i,	=	i,	=	$\cos\theta \mathbf{i}_r - \sin\theta \mathbf{i}_\theta$
CYLINDRICAL		CARTESIAN		SPHERICAL
r	=	$\sqrt{x^2+y^2}$	=	$r \sin \theta$
-				
φ	_	$\tan^{-1}\frac{y}{y}$	_	*
Ψ	_	x	-	$\phi$
z	=	z	=	$r\cos\theta$
	=	$\cos \phi \mathbf{i}_{\mathbf{x}} + \sin \phi \mathbf{i}_{\mathbf{y}}$	=	$\sin \theta \mathbf{i}_r + \cos \theta \mathbf{i}_{\theta}$
		$-\sin\phi i_x + \cos\phi i_y$	_	i <sub>o</sub>
i.	=	i,	=	$\cos \theta \mathbf{i}_r - \sin \theta \mathbf{i}_{\theta}$
-1		-		-
SPHERICAL		CARTI	ESIAN	CYLINDRICAL
r	=	$\sqrt{x^2+y}$	$y^2 + z^2$	$= \sqrt{r^2 + z^2}$
0		1	z	_1 <b>z</b>
θ	=	$\cos^{-1} \frac{1}{\sqrt{x^2}}$	$\frac{2}{1+y^2+z^2}$	$= \cos^{-1}\frac{z}{\sqrt{r^2+z^2}}$
			<b>,</b>	· · · · ·
φ	=	cot	$-1 \frac{x}{y}$	= <b>b</b>
Ψ			у	Ψ
i,	=	$\sin\theta\cos\phi \mathbf{i}_x + \sin\theta$	$\theta \sin \phi \mathbf{i}_{\mathbf{v}} + c$	$\cos\theta \mathbf{i}_z = \sin\theta \mathbf{i}_r + \cos\theta \mathbf{i}_z$
ie				$\sin\theta \mathbf{i}_z = \cos\theta \mathbf{i}_r - \sin\theta \mathbf{i}_z$
i <sub>¢</sub>	=		$+\cos\phi i$ ,	$=$ $\mathbf{i}_{\phi}$
<del>_</del>				-Ψ

Table 1-2 Geometric relations between coordinates and unit vectors for Cartesian, cylindrical, and spherical coordinate systems\*

\* Note that throughout this text a lower case roman r is used for the cylindrical radial coordinate while an italicized r is used for the spherical radial coordinate.

from the coordinate  $(r, \theta, \phi)$  now depends on the angle  $\theta$  and the radial position r as shown in Figure 1-3b and summarized in Table 1-1. Table 1-2 summarizes the geometric relations between coordinates and unit vectors for the three coordinate systems considered. Using this table, it is possible to convert coordinate positions and unit vectors from one system to another.

# **1-2 VECTOR ALGEBRA**

# 1-2-1 Scalars and Vectors

A scalar quantity is a number completely determined by its magnitude, such as temperature, mass, and charge, the last being especially important in our future study. Vectors, such as velocity and force, must also have their direction specified and in this text are printed in boldface type. They are completely described by their components along three coordinate directions as shown for rectangular coordinates in Figure 1-4. A vector is represented by a directed line segment in the direction of the vector with its length proportional to its magnitude. The vector

$$\mathbf{A} = A_{\mathbf{x}}\mathbf{i}_{\mathbf{x}} + A_{\mathbf{y}}\mathbf{i}_{\mathbf{y}} + A_{\mathbf{z}}\mathbf{i}_{\mathbf{z}} \tag{1}$$

in Figure 1-4 has magnitude

$$A = |\mathbf{A}| = [A_x^2 + A_y^2 + A_z^2]^{1/2}$$
(2)

Note that each of the components in (1)  $(A_x, A_y, \text{ and } A_z)$  are themselves scalars. The direction of each of the components is given by the unit vectors. We could describe a vector in any of the coordinate systems replacing the subscripts (x, y, z) by  $(r, \phi, z)$  or  $(r, \theta, \phi)$ ; however, for conciseness we often use rectangular coordinates for general discussion.

## 1-2-2 Multiplication of a Vector by a Scalar

If a vector is multiplied by a positive scalar, its direction remains unchanged but its magnitude is multiplied by the

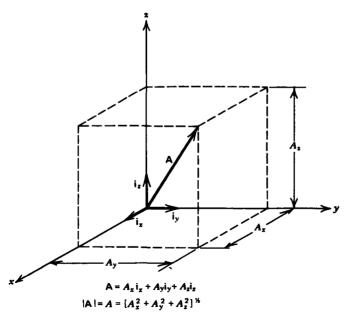


Figure 1-4 A vector is described by its components along the three coordinate directions.

scalar. If the scalar is negative, the direction of the vector is reversed:

$$a\mathbf{A} = aA_{x}\mathbf{i}_{x} + aA_{y}\mathbf{i}_{y} + aA_{z}\mathbf{i}_{z}$$
(3)

## 1-2-3 Addition and Subtraction

The sum of two vectors is obtained by adding their components while their difference is obtained by subtracting their components. If the vector  $\mathbf{B}$ 

$$\mathbf{B} = B_{\mathbf{x}}\mathbf{i}_{\mathbf{x}} + B_{\mathbf{y}}\mathbf{i}_{\mathbf{y}} + B_{\mathbf{z}}\mathbf{i}_{\mathbf{z}}$$
(4)

is added or subtracted to the vector **A** of (1), the result is a new vector **C**:

$$\mathbf{C} = \mathbf{A} \pm \mathbf{B} = (A_x \pm B_x)\mathbf{i}_x + (A_y \pm B_y)\mathbf{i}_y + (A_z \pm B_z)\mathbf{i}_z \qquad (5)$$

Geometrically, the vector sum is obtained from the diagonal of the resulting parallelogram formed from A and B as shown in Figure 1-5*a*. The difference is found by first

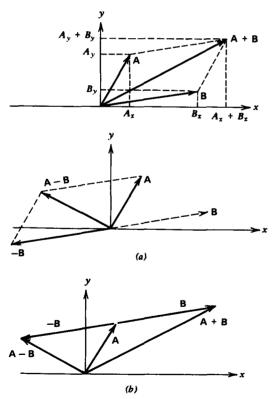


Figure 1-5 The sum and difference of two vectors (a) by finding the diagonal of the parallelogram formed by the two vectors, and (b) by placing the tail of a vector at the head of the other.

drawing  $-\mathbf{B}$  and then finding the diagonal of the parallelogram formed from the sum of  $\mathbf{A}$  and  $-\mathbf{B}$ . The sum of the two vectors is equivalently found by placing the tail of a vector at the head of the other as in Figure 1-5*b*.

Subtraction is the same as addition of the negative of a vector.

# **EXAMPLE 1-1 VECTOR ADDITION AND SUBTRACTION**

Given the vectors

$$\mathbf{A} = 4\mathbf{i}_{\mathbf{x}} + 4\mathbf{i}_{\mathbf{y}}, \quad \mathbf{B} = \mathbf{i}_{\mathbf{x}} + 8\mathbf{i}_{\mathbf{y}}$$

find the vectors  $\mathbf{B} \pm \mathbf{A}$  and their magnitudes. For the geometric solution, see Figure 1-6.

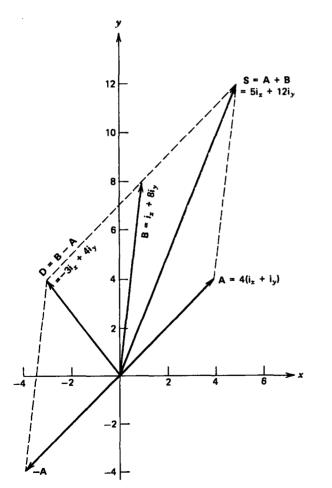


Figure 1-6 The sum and difference of vectors A and B given in Example 1-1.

Sum

$$S = A + B = (4+1)i_x + (4+8)i_y = 5i_x + 12i_y$$
  
$$S = [5^2 + 12^2]^{1/2} = 13$$

Difference

$$\mathbf{D} = \mathbf{B} - \mathbf{A} = (1 - 4)\mathbf{i}_{x} + (8 - 4)\mathbf{i}_{y} = -3\mathbf{i}_{x} + 4\mathbf{i}_{y}$$
$$D = [(-3)^{2} + 4^{2}]^{1/2} = 5$$

#### 1-2-4 The Dot (Scalar) Product

The dot product between two vectors results in a scalar and is defined as

$$\mathbf{A} \cdot \mathbf{B} = AB \cos \theta \tag{6}$$

where  $\theta$  is the smaller angle between the two vectors. The term  $A \cos \theta$  is the component of the vector **A** in the direction of **B** shown in Figure 1–7. One application of the dot product arises in computing the incremental work dW necessary to move an object a differential vector distance **dl** by a force **F**. Only the component of force in the direction of displacement contributes to the work

$$dW = \mathbf{F} \cdot \mathbf{dl} \tag{7}$$

The dot product has maximum value when the two vectors are colinear ( $\theta = 0$ ) so that the dot product of a vector with itself is just the square of its magnitude. The dot product is zero if the vectors are perpendicular ( $\theta = \pi/2$ ). These properties mean that the dot product between different orthogonal unit vectors at the same point is zero, while the dot

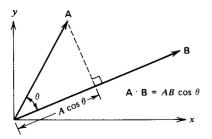


Figure 1-7 The dot product between two vectors.

product between a unit vector and itself is unity

$$i_x \cdot i_x = 1, \qquad i_x \cdot i_y = 0$$
  

$$i_y \cdot i_y = 1, \qquad i_x \cdot i_z = 0$$
  

$$i_z \cdot i_z = 1, \qquad i_y \cdot i_z = 0$$
(8)

Then the dot product can also be written as

$$\mathbf{A} \cdot \mathbf{B} = (A_x \mathbf{i}_x + A_y \mathbf{i}_y + A_z \mathbf{i}_z) \cdot (B_x \mathbf{i}_x + B_y \mathbf{i}_y + B_z \mathbf{i}_z)$$
$$= A_x B_x + A_y B_y + A_z B_z$$
(9)

From (6) and (9) we see that the dot product does not depend on the order of the vectors

$$\mathbf{A} \cdot \mathbf{B} = \mathbf{B} \cdot \mathbf{A} \tag{10}$$

By equating (6) to (9) we can find the angle between vectors as

$$\cos\theta = \frac{A_{x}B_{x} + A_{y}B_{y} + A_{z}B_{z}}{AB}$$
(11)

Similar relations to (8) also hold in cylindrical and spherical coordinates if we replace (x, y, z) by  $(r, \phi, z)$  or  $(r, \theta, \phi)$ . Then (9) to (11) are also true with these coordinate substitutions.

## **EXAMPLE 1-2 DOT PRODUCT**

Find the angle between the vectors shown in Figure 1-8,

 $\mathbf{A} = \sqrt{3} \mathbf{i}_{x} + \mathbf{i}_{y}, \quad \mathbf{B} = 2\mathbf{i}_{x}$ 

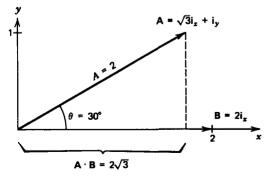


Figure 1-8 The angle between the two vectors **A** and **B** in Example 1-2 can be found using the dot product.

## SOLUTION

From (11)

$$\cos \theta = \frac{A_x B_x}{[A_x^2 + A_y^2]^{1/2} B_x} = \frac{\sqrt{3}}{2}$$
$$\theta = \cos^{-1} \frac{\sqrt{3}}{2} = 30^{\circ}$$

#### 1-2-5 The Cross (Vector) Product

The cross product between two vectors  $\mathbf{A} \times \mathbf{B}$  is defined as a vector perpendicular to both  $\mathbf{A}$  and  $\mathbf{B}$ , which is in the direction of the thumb when using the right-hand rule of curling the fingers of the right hand from  $\mathbf{A}$  to  $\mathbf{B}$  as shown in Figure 1-9. The magnitude of the cross product is

$$|\mathbf{A} \times \mathbf{B}| = AB \sin \theta \tag{12}$$

where  $\theta$  is the enclosed angle between A and B. Geometrically, (12) gives the area of the parallelogram formed with A and B as adjacent sides. Interchanging the order of A and B reverses the sign of the cross product:

$$\mathbf{A} \times \mathbf{B} = -\mathbf{B} \times \mathbf{A} \tag{13}$$

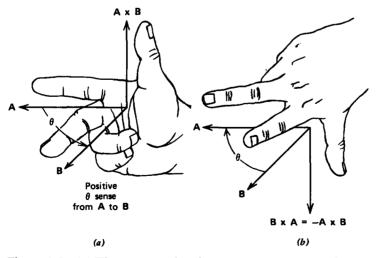


Figure 1-9 (a) The cross product between two vectors results in a vector perpendicular to both vectors in the direction given by the right-hand rule. (b) Changing the order of vectors in the cross product reverses the direction of the resultant vector.

The cross product is zero for colinear vectors ( $\theta = 0$ ) so that the cross product between a vector and itself is zero and is maximum for perpendicular vectors ( $\theta = \pi/2$ ). For rectangular unit vectors we have

$$i_{x} \times i_{x} = 0, \qquad i_{x} \times i_{y} = i_{z}, \qquad i_{y} \times i_{x} = -i_{z}$$

$$i_{y} \times i_{y} = 0, \qquad i_{y} \times i_{z} = i_{x}, \qquad i_{z} \times i_{y} = -i_{x} \qquad (14)$$

$$i_{z} \times i_{z} = 0, \qquad i_{z} \times i_{x} = i_{y}, \qquad i_{x} \times i_{z} = -i_{y}$$

These relations allow us to simply define a right-handed coordinate system as one where

$$\mathbf{i}_{\mathbf{x}} \times \mathbf{i}_{\mathbf{y}} = \mathbf{i}_{\mathbf{z}} \tag{15}$$

Similarly, for cylindrical and spherical coordinates, righthanded coordinate systems have

$$\mathbf{i}_{\mathbf{r}} \times \mathbf{i}_{\boldsymbol{\phi}} = \mathbf{i}_{\mathbf{z}}, \quad \mathbf{i}_{\mathbf{r}} \times \mathbf{i}_{\boldsymbol{\theta}} = \mathbf{i}_{\boldsymbol{\phi}}$$
(16)

The relations of (14) allow us to write the cross product between **A** and **B** as

$$\mathbf{A} \times \mathbf{B} = (A_x \mathbf{i}_x + A_y \mathbf{i}_y + A_z \mathbf{i}_z) \times (B_x \mathbf{i}_x + B_y \mathbf{i}_y + B_z \mathbf{i}_z)$$
  
=  $\mathbf{i}_x (A_y B_z - A_z B_y) + \mathbf{i}_y (A_z B_x - A_x B_z) + \mathbf{i}_z (A_x B_y - A_y B_x)$   
(17)

which can be compactly expressed as the determinantal expansion

$$\mathbf{A} \times \mathbf{B} = \det \begin{vmatrix} \mathbf{i}_{x} & \mathbf{i}_{y} & \mathbf{i}_{z} \\ A_{x} & A_{y} & A_{z} \\ B_{x} & B_{y} & B_{z} \end{vmatrix}$$
$$= \mathbf{i}_{x} (A_{y}B_{z} - A_{z}B_{y}) + \mathbf{i}_{y} (A_{z}B_{x} - A_{x}B_{z}) + \mathbf{i}_{z} (A_{x}B_{y} - A_{y}B_{x})$$
(18)

The cyclical and orderly permutation of (x, y, z) allows easy recall of (17) and (18). If we think of xyz as a three-day week where the last day z is followed by the first day x, the days progress as

$$\underline{x \, y z \, x \, y z \, x \, y \, z \, x \, y \, z \, \cdots$$
 (19)

where the three possible positive permutations are underlined. Such permutations of xyz in the subscripts of (18) have positive coefficients while the odd permutations, where xyz do not follow sequentially

have negative coefficients in the cross product.

In (14)-(20) we used Cartesian coordinates, but the results remain unchanged if we sequentially replace (x, y, z) by the

cylindrical coordinates (r,  $\phi$ , z) or the spherical coordinates (r,  $\theta$ ,  $\phi$ ).

# **EXAMPLE 1-3 CROSS PRODUCT**

Find the unit vector  $i_n$  perpendicular in the right-hand sense to the vectors shown in Figure 1-10.

$$\mathbf{A} = -\mathbf{i}_{\mathbf{x}} + \mathbf{i}_{\mathbf{y}} + \mathbf{i}_{\mathbf{z}}, \quad \mathbf{B} = \mathbf{i}_{\mathbf{x}} - \mathbf{i}_{\mathbf{y}} + \mathbf{i}_{\mathbf{z}}$$

What is the angle between A and B?

# SOLUTION

The cross product  $\mathbf{A} \times \mathbf{B}$  is perpendicular to both  $\mathbf{A}$  and  $\mathbf{B}$ 

$$\mathbf{A} \times \mathbf{B} = \det \begin{vmatrix} \mathbf{i}_x & \mathbf{i}_y & \mathbf{i}_z \\ -1 & 1 & 1 \\ 1 & -1 & 1 \end{vmatrix} = 2(\mathbf{i}_x + \mathbf{i}_y)$$

The unit vector  $\mathbf{i}_n$  is in this direction but it must have a magnitude of unity

$$\mathbf{i}_{n} = \frac{\mathbf{A} \times \mathbf{B}}{|\mathbf{A} \times \mathbf{B}|} = \frac{1}{\sqrt{2}} (\mathbf{i}_{x} + \mathbf{i}_{y})$$

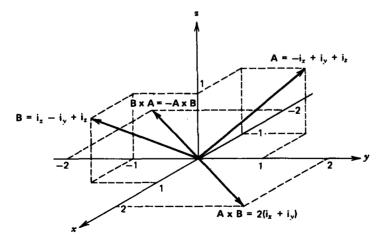


Figure 1-10 The cross product between the two vectors in Example 1-3.

The angle between A and B is found using (12) as

$$\sin \theta = \frac{|\mathbf{A} \times \mathbf{B}|}{AB} = \frac{2\sqrt{2}}{\sqrt{3}\sqrt{3}}$$
$$= \frac{2}{3}\sqrt{2} \Rightarrow \theta = 70.5^{\circ} \text{ or } 109.5^{\circ}$$

The ambiguity in solutions can be resolved by using the dot product of (11)

$$\cos\theta = \frac{\mathbf{A} \cdot \mathbf{B}}{AB} = \frac{-1}{\sqrt{3}\sqrt{3}} = -\frac{1}{3} \Rightarrow \theta = 109.5^{\circ}$$

# **1-3 THE GRADIENT AND THE DEL OPERATOR**

### 1-3-1 The Gradient

Often we are concerned with the properties of a scalar field f(x, y, z) around a particular point. The chain rule of differentiation then gives us the incremental change df in f for a small change in position from (x, y, z) to (x + dx, y + dy, z + dz):

$$df = \frac{\partial f}{\partial x} dx + \frac{\partial f}{\partial y} dy + \frac{\partial f}{\partial z} dz$$
(1)

If the general differential distance vector **dl** is defined as

$$\mathbf{dl} = d\mathbf{x} \, \mathbf{i}_{\mathbf{x}} + d\mathbf{y} \, \mathbf{i}_{\mathbf{y}} + dz \, \mathbf{i}_{\mathbf{z}} \tag{2}$$

(1) can be written as the dot product:

$$df = \left(\frac{\partial f}{\partial x}\mathbf{i}_{x} + \frac{\partial f}{\partial y}\mathbf{i}_{y} + \frac{\partial f}{\partial z}\mathbf{i}_{z}\right) \cdot \mathbf{dl}$$
$$= \operatorname{grad} f \cdot \mathbf{dl}$$
(3)

where the spatial derivative terms in brackets are defined as the gradient of f:

grad 
$$f = \nabla f = \frac{\partial f}{\partial x} \mathbf{i}_x + \frac{\partial f}{\partial y} \mathbf{i}_y + \frac{\partial f}{\partial z} \mathbf{i}_z$$
 (4)

The symbol  $\nabla$  with the gradient term is introduced as a general vector operator, termed the del operator:

$$\nabla = \mathbf{i}_x \frac{\partial}{\partial x} + \mathbf{i}_y \frac{\partial}{\partial y} + \mathbf{i}_z \frac{\partial}{\partial z}$$
(5)

By itself the del operator is meaningless, but when it premultiplies a scalar function, the gradient operation is defined. We will soon see that the dot and cross products between the del operator and a vector also define useful operations. With these definitions, the change in f of (3) can be written as

$$df = \nabla f \cdot \mathbf{dl} = |\nabla f| \ dl \cos \theta \tag{6}$$

where  $\theta$  is the angle between  $\nabla f$  and the position vector **dl**. The direction that maximizes the change in the function f is when **dl** is colinear with  $\nabla f(\theta = 0)$ . The gradient thus has the direction of maximum change in f. Motions in the direction along lines of constant f have  $\theta = \pi/2$  and thus by definition df = 0.

# 1-3-2 Curvilinear Coordinates

# (a) Cylindrical

The gradient of a scalar function is defined for any coordinate system as that vector function that when dotted with **dl** gives df. In cylindrical coordinates the differential change in  $f(r, \phi, z)$  is

$$df = \frac{\partial f}{\partial \mathbf{r}} d\mathbf{r} + \frac{\partial f}{\partial \phi} d\phi + \frac{\partial f}{\partial z} dz \tag{7}$$

The differential distance vector is

$$\mathbf{dl} = d\mathbf{r}\mathbf{i}_{\mathbf{r}} + \mathbf{r} \, d\phi \, \mathbf{i}_{\phi} + dz \, \mathbf{i}_{z} \tag{8}$$

so that the gradient in cylindrical coordinates is

$$df = \nabla f \cdot \mathbf{dl} \Rightarrow \nabla f = \frac{\partial f}{\partial \mathbf{r}} \mathbf{i}_{\mathbf{r}} + \frac{1}{\mathbf{r}} \frac{\partial f}{\partial \phi} \mathbf{i}_{\phi} + \frac{\partial f}{\partial z} \mathbf{i}_{z}$$
(9)

# (b) Spherical

Similarly in spherical coordinates the distance vector is

$$\mathbf{dl} = dr \,\mathbf{i}_r + r \,d\theta \,\mathbf{i}_\theta + r \sin\theta \,d\phi \,\mathbf{i}_\phi \tag{10}$$

with the differential change of  $f(r, \theta, \phi)$  as

$$df = \frac{\partial f}{\partial r} dr + \frac{\partial f}{\partial \theta} d\theta + \frac{\partial f}{\partial \phi} d\phi = \nabla f \cdot \mathbf{dl}$$
(11)

Using (10) in (11) gives the gradient in spherical coordinates as

$$\nabla f = \frac{\partial f}{\partial r} \mathbf{i}_r + \frac{1}{r} \frac{\partial f}{\partial \theta} \mathbf{i}_\theta + \frac{1}{r \sin \theta} \frac{\partial f}{\partial \phi} \mathbf{i}_\phi \tag{12}$$

# **EXAMPLE 1-4 GRADIENT**

Find the gradient of each of the following functions where a and b are constants:

(a)  $f = ax^2y + by^3z$ 

## **SOLUTION**

$$\nabla f = \frac{\partial f}{\partial x} \mathbf{i}_x + \frac{\partial f}{\partial y} \mathbf{i}_y + \frac{\partial f}{\partial z} \mathbf{i}_z$$
$$= 2axy\mathbf{i}_x + (ax^2 + 3by^2z)\mathbf{i}_y + by^3\mathbf{i}_z$$

(b)  $f = ar^2 \sin \phi + brz \cos 2\phi$ 

#### SOLUTION

$$\nabla f = \frac{\partial f}{\partial r} \mathbf{i}_r + \frac{1}{r} \frac{\partial f}{\partial \phi} \mathbf{i}_{\phi} + \frac{\partial f}{\partial z} \mathbf{i}_z$$
$$= (2ar \sin \phi + bz \cos 2\phi) \mathbf{i}_r$$
$$+ (ar \cos \phi - 2bz \sin 2\phi) \mathbf{i}_{\phi} + br \cos 2\phi \mathbf{i}_z$$

(c) 
$$f = \frac{a}{r} + br \sin \theta \cos \phi$$

SOLUTION

$$\nabla f = \frac{\partial f}{\partial r} \mathbf{i}_r + \frac{1}{r} \frac{\partial f}{\partial \theta} \mathbf{i}_{\theta} + \frac{1}{r \sin \theta} \frac{\partial f}{\partial \phi} \mathbf{i}_{\phi}$$
$$= \left( -\frac{a}{r^2} + b \sin \theta \cos \phi \right) \mathbf{i}_r + b \cos \theta \cos \phi \mathbf{i}_{\theta} - b \sin \phi \mathbf{i}_{\phi}$$

## 1-3-3 The Line Integral

In Section 1-2-4 we motivated the use of the dot product through the definition of incremental work as depending only on the component of force  $\mathbf{F}$  in the direction of an object's differential displacement **dl**. If the object moves along a path, the total work is obtained by adding up the incremental works along each small displacement on the path as in Figure 1-11. If we break the path into N small displacements

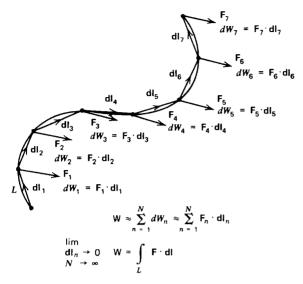


Figure 1-11 The total work in moving a body over a path is approximately equal to the sum of incremental works in moving the body each small incremental distance **dl**. As the differential distances approach zero length, the summation becomes a line integral and the result is exact.

 $\mathbf{dl}_1, \mathbf{dl}_2, \ldots, \mathbf{dl}_N$ , the work performed is approximately

$$W \approx \mathbf{F}_1 \cdot \mathbf{dl}_1 + \mathbf{F}_2 \cdot \mathbf{dl}_2 + \mathbf{F}_3 \cdot \mathbf{dl}_3 + \dots + \mathbf{F}_N \cdot \mathbf{dl}_N$$
$$\approx \sum_{n=1}^{N} \mathbf{F}_n \cdot \mathbf{dl}_n \tag{13}$$

The result becomes exact in the limit as N becomes large with each displacement  $dl_n$  becoming infinitesimally small:

$$W = \lim_{\substack{N \to \infty \\ \mathbf{d}_{\mathbf{n}} \to 0}} \sum_{n=1}^{N} \mathbf{F}_{n} \cdot \mathbf{d}_{n} = \int_{L} \mathbf{F} \cdot \mathbf{d}_{n}$$
(14)

In particular, let us integrate (3) over a path between the two points a and b in Figure 1-12a:

$$\int_{a}^{b} df = f_{|_{b}} - f_{|_{a}} = \int_{a}^{b} \nabla f \cdot \mathbf{d} \mathbf{l}$$
(15)

Because df is an exact differential, its line integral depends only on the end points and not on the shape of the contour itself. Thus, all of the paths between a and b in Figure 1-12ahave the same line integral of  $\nabla f$ , no matter what the function f may be. If the contour is a closed path so that a = b, as in

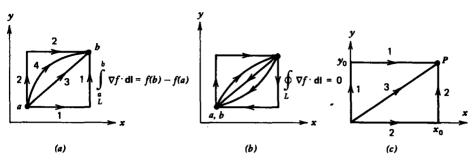


Figure 1-12 The component of the gradient of a function integrated along a line contour depends only on the end points and not on the contour itself. (a) Each of the contours have the same starting and ending points at a and b so that they all have the same line integral of  $\nabla f$ . (b) When all the contours are closed with the same beginning and ending point at a, the line integral of  $\nabla f$  is zero. (c) The line integral of the gradient of the function in Example (1-5) from the origin to the point P is the same for all paths.

Figure 1-12b, then (15) is zero:

$$\oint_{L} \nabla f \cdot \mathbf{dl} = f_{|_{a}} - f_{|_{a}} = 0$$
(16)

where we indicate that the path is closed by the small circle in the integral sign  $\oint$ . The line integral of the gradient of a function around a closed path is zero.

#### **EXAMPLE 1–5 LINE INTEGRAL**

For  $f = x^2 y$ , verify (15) for the paths shown in Figure 1-12c between the origin and the point P at  $(x_0, y_0)$ .

#### SOLUTION

The total change in f between 0 and P is

$$\int_{0}^{P} df = f_{|_{P}} - f_{|_{0}} = x_{0}^{2} y_{0}$$

From the line integral along path 1 we find

$$\int_0^P \nabla f \cdot \mathbf{dl} = \int_{\substack{y=0\\x=0}}^{y_0} \underbrace{\frac{\partial f^{y_0}}{\partial y}}_{x^2} dy + \int_{\substack{x=0\\y=y_0}}^{x_0} \frac{\frac{\partial f}{\partial x}}{\frac{\partial x}{2xy}} dx = x_0^2 y_0$$

Similarly, along path 2 we also obtain

$$\int_0^P \nabla f \cdot \mathbf{dl} = \int_{\substack{x=0\\y=0}}^{x_0} \frac{\partial f_x}{\partial x} dx + \int_{\substack{y=0\\x=x_0}}^{y_0} \frac{\partial f}{\partial y} dy = x_0^2 y_0$$

while along path 3 we must relate x and y along the straight line as

$$y = \frac{y_0}{x_0} x \Rightarrow dy = \frac{y_0}{x_0} dx$$

to yield

$$\int_0^P \nabla f \cdot \mathbf{dl} = \int_0^P \left(\frac{\partial f}{\partial x} \, dx + \frac{\partial f}{\partial y} \, dy\right) = \int_{x=0}^{x_0} \frac{3y_0 x^2}{x_0} \, dx = x_0^2 y_0$$

# 1-4 FLUX AND DIVERGENCE

If we measure the total mass of fluid entering the volume in Figure 1-13 and find it to be less than the mass leaving, we know that there must be an additional source of fluid within the pipe. If the mass leaving is less than that entering, then

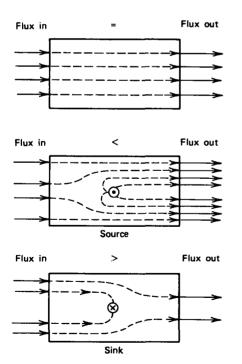


Figure 1-13 The net flux through a closed surface tells us whether there is a source or sink within an enclosed volume.

there is a sink (or drain) within the volume. In the absence of sources or sinks, the mass of fluid leaving equals that entering so the flow lines are continuous. Flow lines originate at a source and terminate at a sink.

#### 1-4-1 Flux

We are illustrating with a fluid analogy what is called the flux  $\Phi$  of a vector A through a closed surface:

$$\boldsymbol{\Phi} = \oint_{\boldsymbol{S}} \mathbf{A} \cdot \mathbf{dS} \tag{1}$$

The differential surface element dS is a vector that has magnitude equal to an incremental area on the surface but points in the direction of the outgoing unit normal **n** to the surface *S*, as in Figure 1-14. Only the component of **A** perpendicular to the surface contributes to the flux, as the tangential component only results in flow of the vector **A** along the surface and not through it. A positive contribution to the flux occurs if **A** has a component in the direction of **dS** out from the surface. If the normal component of **A** points into the flux, we have a negative contribution to the flux.

If there is no source for **A** within the volume V enclosed by the surface S, all the flux entering the volume equals that leaving and the net flux is zero. A source of **A** within the volume generates more flux leaving than entering so that the flux is positive ( $\Phi > 0$ ) while a sink has more flux entering than leaving so that  $\Phi < 0$ .

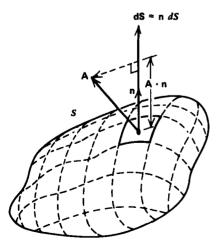


Figure 1-14 The flux of a vector  $\mathbf{A}$  through the closed surface S is given by the surface integral of the component of  $\mathbf{A}$  perpendicular to the surface S. The differential vector surface area element  $\mathbf{dS}$  is in the direction of the unit normal  $\mathbf{n}$ .

Thus we see that the sign and magnitude of the net flux relates the quantity of a field through a surface to the sources or sinks of the vector field within the enclosed volume.

## 1-4-2 Divergence

We can be more explicit about the relationship between the rate of change of a vector field and its sources by applying (1) to a volume of differential size, which for simplicity we take to be rectangular in Figure 1-15. There are three pairs of plane parallel surfaces perpendicular to the coordinate axes so that (1) gives the flux as

$$\Phi = \int_{1}^{1} A_{x}(x) \, dy \, dz - \int_{1'}^{1} A_{x}(x - \Delta x) \, dy \, dz$$
  
+ 
$$\int_{2}^{1} A_{y}(y + \Delta y) \, dx \, dz - \int_{2'}^{1} A_{y}(y) \, dx \, dz$$
  
+ 
$$\int_{3}^{1} A_{z}(z + \Delta z) \, dx \, dy - \int_{3'}^{1} A_{z}(z) \, dx \, dy \qquad (2)$$

where the primed surfaces are differential distances behind the corresponding unprimed surfaces. The minus signs arise because the outgoing normals on the primed surfaces point in the negative coordinate directions.

Because the surfaces are of differential size, the components of A are approximately constant along each surface so that the surface integrals in (2) become pure

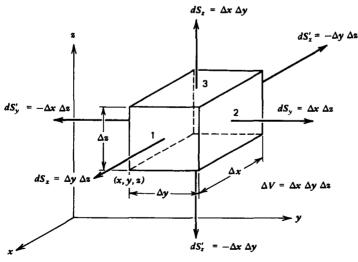


Figure 1-15 Infinitesimal rectangular volume used to define the divergence of a vector.

multiplications of the component of  $\bf{A}$  perpendicular to the surface and the surface area. The flux then reduces to the form

$$\Phi \approx \left(\frac{[A_{x}(x) - A_{x}(x - \Delta x)]}{\Delta x} + \frac{[A_{y}(y + \Delta y) - A_{y}(y)]}{\Delta y} + \frac{[A_{z}(z + \Delta z) - A_{z}(z)]}{\Delta z}\right) \Delta x \ \Delta y \ \Delta z$$
(3)

We have written (3) in this form so that in the limit as the volume becomes infinitesimally small, each of the bracketed terms defines a partial derivative

$$\lim_{\substack{\Delta x \to 0 \\ \Delta y \to 0 \\ \Delta z \to 0}} \Phi = \left(\frac{\partial A_x}{\partial x} + \frac{\partial A_y}{\partial y} + \frac{\partial A_z}{\partial z}\right) \Delta V$$
(4)

where  $\Delta V = \Delta x \Delta y \Delta z$  is the volume enclosed by the surface S.

The coefficient of  $\Delta V$  in (4) is a scalar and is called the divergence of **A**. It can be recognized as the dot product between the vector del operator of Section 1-3-1 and the vector **A**:

div 
$$\mathbf{A} = \nabla \cdot \mathbf{A} = \frac{\partial A_x}{\partial x} + \frac{\partial A_y}{\partial y} + \frac{\partial A_z}{\partial z}$$
 (5)

# 1-4-3 Curvilinear Coordinates

In cylindrical and spherical coordinates, the divergence operation is not simply the dot product between a vector and the del operator because the directions of the unit vectors are a function of the coordinates. Thus, derivatives of the unit vectors have nonzero contributions. It is easiest to use the generalized definition of the divergence independent of the coordinate system, obtained from (1)-(5) as

$$\nabla \cdot \mathbf{A} = \lim_{\Delta V \to 0} \frac{\oint_{\mathbf{S}} \mathbf{A} \cdot \mathbf{dS}}{\Delta V}$$
(6)

# (a) Cylindrical Coordinates

In cylindrical coordinates we use the small volume shown in Figure 1-16a to evaluate the net flux as

$$\Phi = \oint_{S} \mathbf{A} \cdot \mathbf{dS} = \int_{I} (\mathbf{r} + \Delta \mathbf{r}) A_{\mathbf{r}|_{r+\Delta \mathbf{r}}} d\phi \, dz - \int_{I'} \mathbf{r} A_{\mathbf{r}|_{r}} \, d\phi \, dz$$
$$+ \int_{2} A_{\phi|_{\phi} + \Delta \phi} \, d\mathbf{r} \, dz - \int_{2'} A_{\phi|_{\phi}} \, d\mathbf{r} \, dz$$
$$+ \int_{3} \mathbf{r} A_{z|_{x+\Delta z}} \, d\mathbf{r} \, d\phi - \int_{3'} \mathbf{r} A_{z|_{x}} \, d\mathbf{r} \, d\phi \qquad (7)$$

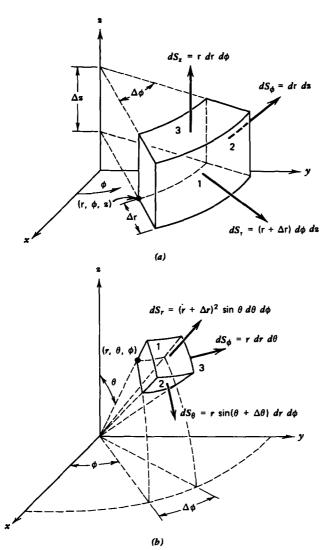


Figure 1-16 Infinitesimal volumes used to define the divergence of a vector in (a) cylindrical and (b) spherical geometries.

. . . .

Again, because the volume is small, we can treat it as approximately rectangular with the components of A approximately constant along each face. Then factoring out the volume  $\Delta V = \mathbf{r} \Delta \mathbf{r} \, \Delta \phi \, \Delta z \text{ in (7)},$ 

$$\Phi \approx \left(\frac{\left[(\mathbf{r} + \Delta \mathbf{r})A_{\mathbf{r}|_{\mathbf{r} + \Delta \mathbf{r}}} - \mathbf{r}A_{\mathbf{r}|_{\mathbf{r}}}\right]}{\mathbf{r}\,\Delta \mathbf{r}} + \frac{\left[A_{\phi|\phi + \Delta\phi} - A_{\phi|\phi}\right]}{\mathbf{r}\,\Delta\phi} + \frac{\left[A_{z|_{z} + \Delta z} - A_{z|_{z}}\right]}{\Delta z}\right)\mathbf{r}\Delta \mathbf{r}\,\Delta\phi\,\Delta z \qquad (8)$$

lets each of the bracketed terms become a partial derivative as the differential lengths approach zero and (8) becomes an exact relation. The divergence is then

$$\nabla \cdot \mathbf{A} = \lim_{\substack{\Delta \mathbf{r} \to 0 \\ \Delta \mathbf{z} \to 0}} \frac{\oint_{\mathbf{S}} \mathbf{A} \cdot \mathbf{dS}}{\Delta V} = \frac{1}{\mathbf{r}} \frac{\partial}{\partial \mathbf{r}} (\mathbf{r} \mathbf{A}_{\mathbf{r}}) + \frac{1}{\mathbf{r}} \frac{\partial \mathbf{A}_{\phi}}{\partial \phi} + \frac{\partial \mathbf{A}_{z}}{\partial z}$$
(9)

#### (b) Spherical Coordinates

Similar operations on the spherical volume element  $\Delta V = r^2 \sin \theta \, \Delta r \, \Delta \theta \, \Delta \phi$  in Figure 1-16*b* defines the net flux through the surfaces:

$$\Phi = \oint_{S} \mathbf{A} \cdot \mathbf{dS}$$

$$\approx \left( \frac{\left[ (r + \Delta r)^{2} A_{\eta_{r+\Delta r}} - r^{2} A_{r_{1r}} \right]}{r^{2} \Delta r} + \frac{\left[ A_{\theta_{1}\theta + \Delta \theta} \sin \left( \theta + \Delta \theta \right) - A_{\theta_{1}\theta} \sin \theta \right]}{r \sin \theta \Delta \theta} + \frac{\left[ A_{\theta_{1}\theta + \Delta \theta} - A_{\theta_{1}\theta} \right]}{r \sin \theta \Delta \phi} \right) r^{2} \sin \theta \Delta r \Delta \theta \Delta \phi \qquad (10)$$

The divergence in spherical coordinates is then

$$\nabla \cdot \mathbf{A} = \lim_{\substack{\Delta r \to 0 \\ \Delta \theta \to 0 \\ \Delta \phi \to 0}} \frac{\oint_{S} \mathbf{A} \cdot \mathbf{dS}}{\Delta V}$$
$$= \frac{1}{r^{2}} \frac{\partial}{\partial r} (r^{2} A_{r}) + \frac{1}{r \sin \theta} \frac{\partial}{\partial \theta} (A_{\theta} \sin \theta) + \frac{1}{r \sin \theta} \frac{\partial A_{\phi}}{\partial \phi} \qquad (11)$$

#### 1-4-4 The Divergence Theorem

If we now take many adjoining incremental volumes of any shape, we form a macroscopic volume V with enclosing surface S as shown in Figure 1-17*a*. However, each interior common surface between incremental volumes has the flux leaving one volume (positive flux contribution) just entering the adjacent volume (negative flux contribution) as in Figure 1-17*b*. The net contribution to the flux for the surface integral of (1) is zero for all interior surfaces. Nonzero contributions to the flux are obtained only for those surfaces which bound the outer surface S of V. Although the surface contributions to the flux using (1) cancel for all interior volumes, the flux obtained from (4) in terms of the divergence operation for

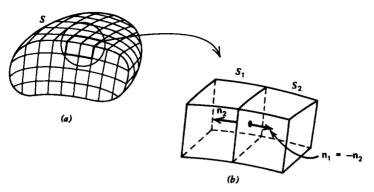


Figure 1-17 Nonzero contributions to the flux of a vector are only obtained across those surfaces that bound the outside of a volume. (a) Within the volume the flux leaving one incremental volume just enters the adjacent volume where (b) the outgoing normals to the common surface separating the volumes are in opposite directions.

each incremental volume add. By adding all contributions from each differential volume, we obtain the divergence theorem:

$$\Phi = \oint_{S} \mathbf{A} \cdot \mathbf{dS} = \lim_{\substack{N \to \infty \\ \Delta V_n \to 0}} \sum_{n=1}^{\infty} (\nabla \cdot \mathbf{A}) \Delta V_n = \int_{V} \nabla \cdot \mathbf{A} \, dV \quad (12)$$

where the volume V may be of macroscopic size and is enclosed by the outer surface S. This powerful theorem converts a surface integral into an equivalent volume integral and will be used many times in our development of electromagnetic field theory.

# **EXAMPLE 1-6 THE DIVERGENCE THEOREM**

Verify the divergence theorem for the vector

$$\mathbf{A} = \mathbf{x}\mathbf{i}_{\mathbf{x}} + \mathbf{y}\mathbf{i}_{\mathbf{y}} + \mathbf{z}\mathbf{i}_{\mathbf{z}} = r\mathbf{i}_{\mathbf{r}}$$

by evaluating both sides of (12) for the rectangular volume shown in Figure 1-18.

# SOLUTION

The volume integral is easier to evaluate as the divergence of  ${\bf A}$  is a constant

$$\nabla \cdot \mathbf{A} = \frac{\partial A_x}{\partial x} + \frac{\partial A_y}{\partial y} + \frac{\partial A_z}{\partial z} = 3$$

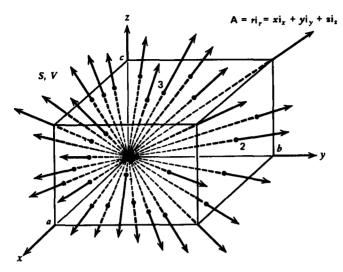


Figure 1-18 The divergence theorem is verified in Example 1-6 for the radial vector through a rectangular volume.

(In spherical coordinates  $\nabla \cdot \mathbf{A} = (1/r^2)(\partial/\partial r)(r^3) = 3$ ) so that the volume integral in (12) is

$$\int_{V} \nabla \cdot \mathbf{A} \, dV = 3abc$$

The flux passes through the six plane surfaces shown:

$$\Phi = \oint_{S} \mathbf{A} \cdot \mathbf{dS} = \int_{1} \underbrace{A_{\mathbf{x}}(a)}_{a} dy dz - \int_{1'} \underbrace{A_{\mathbf{x}}(0)}_{0} dy dz$$
$$+ \int_{2} \underbrace{A_{\mathbf{y}}(b)}_{b} dx dz - \int_{2'} \underbrace{A_{\mathbf{y}}(0)}_{0} dx dz$$
$$+ \int_{3} \underbrace{A_{\mathbf{x}}(c)}_{c} dx dy - \int_{3'} \underbrace{A_{\mathbf{x}}(0)}_{0} dx dy = 3abc$$

which verifies the divergence theorem.

## 1.5 THE CURL AND STOKES' THEOREM

#### 1-5-1 Curl

We have used the example of work a few times previously to motivate particular vector and integral relations. Let us do so once again by considering the line integral of a vector around a closed path called the circulation:

$$C = \oint_{L} \mathbf{A} \cdot \mathbf{d} \mathbf{l}$$
 (1)

where if C is the work, A would be the force. We evaluate (1) for the infinitesimal rectangular contour in Figure 1-19a:

$$C = \int_{x}^{x+\Delta x} A_{x}(y) \, dx + \int_{y}^{y+\Delta y} A_{y}(x+\Delta x) \, dy + \int_{x+\Delta x}^{x} A_{x}(y+\Delta y) \, dx$$
$$+ \int_{y+\Delta y}^{y} A_{y}(x) \, dy \tag{2}$$

The components of **A** are approximately constant over each differential sized contour leg so that (2) is approximated as

$$C \approx \left(\frac{[A_{x}(y) - A_{x}(y + \Delta y)]}{\Delta y} + \frac{[A_{y}(x + \Delta x) - A_{y}(x)]}{\Delta x}\right) \Delta x \ \Delta y \quad (3)$$

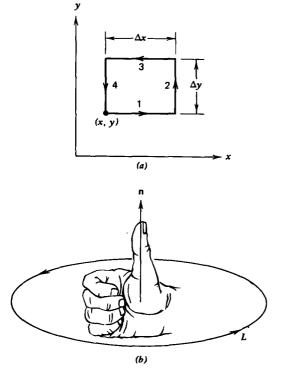


Figure 1-19 (a) Infinitesimal rectangular contour used to define the circulation. (b) The right-hand rule determines the positive direction perpendicular to a contour.

where terms are factored so that in the limit as  $\Delta x$  and  $\Delta y$  become infinitesimally small, (3) becomes exact and the bracketed terms define partial derivatives:

$$\lim_{\substack{\Delta x \to 0 \\ \Delta y \to 0 \\ \Delta s_{x} = \Delta x \, \Delta y}} C = \left(\frac{\partial A_{y}}{\partial x} - \frac{\partial A_{x}}{\partial y}\right) \Delta S_{z}$$
(4)

The contour in Figure 1-19a could just have as easily been in the xz or yz planes where (4) would equivalently become

$$C = \left(\frac{\partial A_z}{\partial y} - \frac{\partial A_y}{\partial z}\right) \Delta S_x \quad (yz \text{ plane})$$
$$C = \left(\frac{\partial A_x}{\partial z} - \frac{\partial A_z}{\partial x}\right) \Delta S_y \quad (xz \text{ plane}) \tag{5}$$

by simple positive permutations of x, y, and z.

The partial derivatives in (4) and (5) are just components of the cross product between the vector del operator of Section 1-3-1 and the vector  $\mathbf{A}$ . This operation is called the curl of  $\mathbf{A}$ and it is also a vector:

$$\operatorname{curl} \mathbf{A} = \nabla \times \mathbf{A} = \operatorname{det} \begin{vmatrix} \mathbf{i}_{x} & \mathbf{i}_{y} & \mathbf{i}_{z} \\ \frac{\partial}{\partial x} & \frac{\partial}{\partial y} & \frac{\partial}{\partial z} \\ A_{x} & A_{y} & A_{z} \end{vmatrix}$$
$$= \mathbf{i}_{x} \left( \frac{\partial A_{z}}{\partial y} - \frac{\partial A_{y}}{\partial z} \right) + \mathbf{i}_{y} \left( \frac{\partial A_{x}}{\partial z} - \frac{\partial A_{z}}{\partial x} \right)$$
$$+ \mathbf{i}_{z} \left( \frac{\partial A_{y}}{\partial x} - \frac{\partial A_{x}}{\partial y} \right)$$
(6)

The cyclical permutation of (x, y, z) allows easy recall of (6) as described in Section 1-2-5.

In terms of the curl operation, the circulation for any differential sized contour can be compactly written as

$$\boldsymbol{C} = (\boldsymbol{\nabla} \times \mathbf{A}) \cdot \mathbf{dS} \tag{7}$$

where dS = n dS is the area element in the direction of the normal vector **n** perpendicular to the plane of the contour in the sense given by the right-hand rule in traversing the contour, illustrated in Figure 1-19b. Curling the fingers on the right hand in the direction of traversal around the contour puts the thumb in the direction of the normal **n**.

For a physical interpretation of the curl it is convenient to continue to use a fluid velocity field as a model although the general results and theorems are valid for any vector field. If

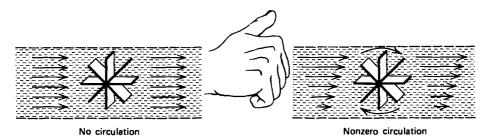


Figure 1-20 A fluid with a velocity field that has a curl tends to turn the paddle wheel. The curl component found is in the same direction as the thumb when the fingers of the right hand are curled in the direction of rotation.

a small paddle wheel is imagined to be placed without disturbance in a fluid flow, the velocity field is said to have circulation, that is, a nonzero curl, if the paddle wheel rotates as illustrated in Figure 1-20. The curl component found is in the direction of the axis of the paddle wheel.

## 1-5-2 The Curl for Curvilinear Coordinates

A coordinate independent definition of the curl is obtained using (7) in (1) as

$$(\nabla \times \mathbf{A})_n = \lim_{dS_n \to 0} \frac{\oint_L \mathbf{A} \cdot \mathbf{d} \mathbf{l}}{dS_n}$$
(8)

where the subscript n indicates the component of the curl perpendicular to the contour. The derivation of the curl operation (8) in cylindrical and spherical coordinates is straightforward but lengthy.

#### (a) Cylindrical Coordinates

To express each of the components of the curl in cylindrical coordinates, we use the three orthogonal contours in Figure 1-21. We evaluate the line integral around contour a:

$$\oint_{a} \mathbf{A} \cdot \mathbf{dl} = \int_{z}^{z-\Delta z} A_{z}(\phi) \, dz + \int_{\phi}^{\phi+\Delta\phi} A_{\phi}(z-\Delta z) \, \mathbf{r} \, d\phi$$
$$+ \int_{z-\Delta z}^{z} A_{z}(\phi+\Delta\phi) \, dz + \int_{\phi+\Delta\phi}^{\phi} A_{\phi}(z) \, \mathbf{r} \, d\phi$$
$$\approx \left( \frac{[A_{z}(\phi+\Delta\phi)-A_{z}(\phi)]}{\mathbf{r}\Delta\phi} - \frac{[A_{\phi}(z)-A_{\phi}(z-\Delta z)]}{\Delta z} \right) \, \mathbf{r} \, \Delta\phi \, \Delta z$$
(9)

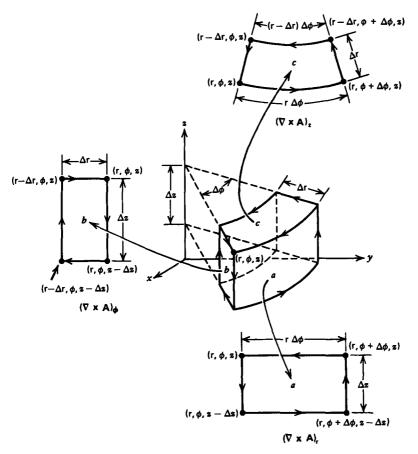


Figure 1-21 Incremental contours along cylindrical surface area elements used to calculate each component of the curl of a vector in cylindrical coordinates.

to find the radial component of the curl as

$$(\nabla \times \mathbf{A})_{\mathbf{r}} = \lim_{\substack{\Delta \phi \to 0 \\ \Delta z \to 0}} \frac{\oint_{\mathbf{a}} \mathbf{A} \cdot \mathbf{d} \mathbf{l}}{\mathbf{r} \, \Delta \phi \, \Delta z} = \frac{1}{\mathbf{r}} \frac{\partial A_z}{\partial \phi} - \frac{\partial A_{\phi}}{\partial z}$$
(10)

We evaluate the line integral around contour b:

$$\oint_{b} \mathbf{A} \cdot \mathbf{dI} = \int_{r-\Delta r}^{r} A_{r}(z) dr + \int_{z}^{z-\Delta x} A_{z}(r) dz + \int_{r}^{r-\Delta r} A_{r}(z-\Delta z) dr$$
$$+ \int_{z-\Delta x}^{z} A_{z}(r-\Delta r) dz$$
$$\approx \left(\frac{[A_{r}(z)-A_{r}(z-\Delta z)]}{\Delta z} - \frac{[A_{z}(r)-A_{z}(r-\Delta r)]}{\Delta r}\right) \Delta r \Delta z$$
(11)

to find the  $\phi$  component of the curl,

$$(\nabla \times \mathbf{A})_{\phi} = \lim_{\substack{\Delta r \to 0 \\ \Delta z \to 0}} \frac{\oint_{b} \mathbf{A} \cdot \mathbf{d} \mathbf{l}}{\Delta r \, \Delta z} = \left(\frac{\partial A_{r}}{\partial z} - \frac{\partial A_{z}}{\partial r}\right)$$
(12)

The z component of the curl is found using contour c:

$$\oint_{c} \mathbf{A} \cdot \mathbf{dI} = \int_{\mathbf{r}-\Delta \mathbf{r}}^{\mathbf{r}} A_{\mathbf{r}|\phi} d\mathbf{r} + \int_{\phi}^{\phi+\Delta\phi} \mathbf{r} A_{\phi|\mathbf{r}} d\phi + \int_{\mathbf{r}}^{\mathbf{r}-\Delta \mathbf{r}} A_{\mathbf{r}|\phi+\Delta\phi} d\mathbf{r} + \int_{\phi+\Delta\phi}^{\phi} (\mathbf{r}-\Delta \mathbf{r}) A_{\phi|\mathbf{r}-\Delta \mathbf{r}} d\phi$$

$$\approx \left( \frac{[\mathbf{r} A_{\phi|\mathbf{r}} - (\mathbf{r}-\Delta \mathbf{r}) A_{\phi|\mathbf{r}-\Delta \mathbf{r}}]}{\mathbf{r}\Delta \mathbf{r}} - \frac{[A_{\mathbf{r}|\phi+\Delta\phi} - A_{\mathbf{r}|\phi}]}{\mathbf{r}\Delta\phi} \right) \mathbf{r} \Delta \mathbf{r} \Delta\phi$$
(13)

to yield

$$(\nabla \times \mathbf{A})_{z} = \lim_{\substack{\Delta r \to 0 \\ \Delta \phi \to 0}} \frac{\oint_{c} \mathbf{A} \cdot \mathbf{d} \mathbf{l}}{r \Delta r \Delta \phi} = \frac{1}{r} \left( \frac{\partial}{\partial r} (rA_{\phi}) - \frac{\partial A_{r}}{\partial \phi} \right)$$
(14)

The curl of a vector in cylindrical coordinates is thus

$$\nabla \times \mathbf{A} = \left(\frac{1}{r} \frac{\partial A_z}{\partial \phi} - \frac{\partial A_{\phi}}{\partial z}\right) \mathbf{i}_r + \left(\frac{\partial A_r}{\partial z} - \frac{\partial A_z}{\partial r}\right) \mathbf{i}_{\phi} + \frac{1}{r} \left(\frac{\partial}{\partial r} (rA_{\phi}) - \frac{\partial A_r}{\partial \phi}\right) \mathbf{i}_z \qquad (15)$$

#### (b) Spherical Coordinates

Similar operations on the three incremental contours for the spherical element in Figure 1-22 give the curl in spherical coordinates. We use contour a for the radial component of the curl:

$$\oint_{a} \mathbf{A} \cdot \mathbf{d} \mathbf{l} = \int_{\phi}^{\phi + \Delta \phi} A_{\phi_{\mathbf{l}}, \mathbf{e}} r \sin \theta \, d\phi + \int_{\theta}^{\theta - \Delta \theta} r A_{\theta_{\mathbf{l}}, \mathbf{e} + \Delta \phi} \, d\theta \\
+ \int_{\phi + \Delta \phi}^{\phi} r \sin (\theta - \Delta \theta) A_{\phi_{\mathbf{l}}, \mathbf{e} - \Delta \theta} \, d\phi + \int_{\theta - \Delta \theta}^{\theta} r A_{\theta_{\mathbf{l}}, \mathbf{e}} \, d\theta \\
\approx \left( \frac{[A_{\phi_{\mathbf{l}}, \mathbf{e}} \sin \theta - A_{\phi_{\mathbf{l}}, \mathbf{e} - \Delta \theta} \sin (\theta - \Delta \theta)]}{r \sin \theta \, \Delta \theta} \\
- \frac{[A_{\theta_{\mathbf{l}}, \mathbf{e} + \Delta \phi} - A_{\theta_{\mathbf{l}}, \mathbf{e}}]}{r \sin \theta \, \Delta \phi} r^{2} \sin \theta \, \Delta \theta \, \Delta \phi \qquad (16)$$

*33* 

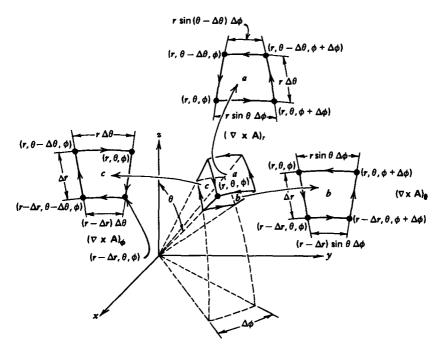


Figure 1-22 Incremental contours along spherical surface area elements used to calculate each component of the curl of a vector in spherical coordinates.

to obtain

$$(\nabla \times \mathbf{A})_{r} = \lim_{\substack{\Delta \theta \to 0 \\ \Delta \phi \to 0}} \frac{\oint_{a} \mathbf{A} \cdot \mathbf{d} \mathbf{l}}{r^{2} \sin \theta \, \Delta \theta \, \Delta \phi} = \frac{1}{r \sin \theta} \left( \frac{\partial}{\partial \theta} \left( A_{\phi} \sin \theta \right) - \frac{\partial A_{\theta}}{\partial \phi} \right)$$
(17)

The  $\theta$  component is found using contour b:

$$\oint_{\theta} \mathbf{A} \cdot \mathbf{d}\mathbf{l} = \int_{\tau}^{\tau - \Delta r} A_{\tau_{1\phi}} dr + \int_{\phi}^{\phi + \Delta \phi} (r - \Delta r) A_{\phi_{1r-\Delta r}} \sin \theta \, d\phi$$

$$+ \int_{r-\Delta r}^{\tau} A_{\eta_{\phi+\Delta \phi}} dr + \int_{\phi+\Delta \phi}^{\phi} r A_{\phi_{1r}} \sin \theta \, d\phi$$

$$\approx \left( \frac{[A_{\eta_{\phi+\Delta \phi}} - A_{\eta_{\phi}}]}{r \sin \theta \, \Delta \phi} - \frac{[r A_{\phi_{1r}} - (r - \Delta r) A_{\phi_{1r-\Delta r}}]}{r \, \Delta r} \right) r \sin \theta \, \Delta r \, \Delta \phi$$
(18)

as

$$(\nabla \times \mathbf{A})_{\theta} = \lim_{\substack{\Delta r \to 0 \\ \Delta \phi \to 0}} \frac{\oint_{b} \mathbf{A} \cdot \mathbf{d} \mathbf{I}}{r \sin \theta \, \Delta r \, \Delta \phi} = \frac{1}{r} \Big( \frac{1}{\sin \theta} \frac{\partial A_{r}}{\partial \phi} - \frac{\partial}{\partial r} (rA_{\phi}) \Big)$$
(19)

The  $\phi$  component of the curl is found using contour c:

$$\oint_{c} \mathbf{A} \cdot \mathbf{dI} = \int_{\theta - \Delta \theta}^{\theta} r A_{\theta_{1r}} d\theta + \int_{r}^{r - \Delta r} A_{r_{1\theta}} dr$$

$$+ \int_{\theta}^{\theta - \Delta \theta} (r - \Delta r) A_{\theta_{1r - \Delta r}} d\theta + \int_{r - \Delta r}^{r} A_{r_{1\theta - \Delta \theta}} dr$$

$$\approx \left( \frac{[r A_{\theta_{1r}} - (r - \Delta r) A_{\theta_{1r - \Delta r}}]}{r \Delta r} - \frac{[A_{r_{1\theta}} - A_{r_{1\theta - \Delta \theta}}]}{r \Delta \theta} \right) r \Delta r \Delta \theta$$
(20)

c

as

$$(\nabla \times \mathbf{A})_{\phi} = \lim_{\substack{\Delta r \to 0 \\ \Delta \theta \to 0}} \frac{\oint_{c} \mathbf{A} \cdot \mathbf{d}}{r \, \Delta r \, \Delta \theta} = \frac{1}{r} \left( \frac{\partial}{\partial r} (rA_{\theta}) - \frac{\partial A_{r}}{\partial \theta} \right)$$
(21)

The curl of a vector in spherical coordinates is thus given from (17), (19), and (21) as

$$\nabla \times \mathbf{A} = \frac{1}{r \sin \theta} \left( \frac{\partial}{\partial \theta} (A_{\phi} \sin \theta) - \frac{\partial A_{\theta}}{\partial \phi} \right) \mathbf{i}_{r}$$
$$+ \frac{1}{r} \left( \frac{1}{\sin \theta} \frac{\partial A_{r}}{\partial \phi} - \frac{\partial}{\partial r} (rA_{\phi}) \right) \mathbf{i}_{\theta}$$
$$+ \frac{1}{r} \left( \frac{\partial}{\partial r} (rA_{\theta}) - \frac{\partial A_{r}}{\partial \theta} \right) \mathbf{i}_{\phi}$$
(22)

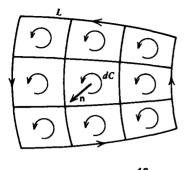
## 1-5-3 Stokes' Theorem

We now piece together many incremental line contours of the type used in Figures 1-19-1-21 to form a macroscopic surface S like those shown in Figure 1-23. Then each small contour generates a contribution to the circulation

$$dC = (\nabla \times \mathbf{A}) \cdot \mathbf{dS} \tag{23}$$

so that the total circulation is obtained by the sum of all the small surface elements

$$C = \int_{S} (\nabla \times \mathbf{A}) \cdot \mathbf{dS}$$
 (24)



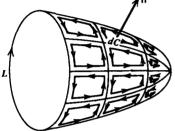


Figure 1-23 Many incremental line contours distributed over any surface, have nonzero contribution to the circulation only along those parts of the surface on the boundary contour L.

Each of the terms of (23) are equivalent to the line integral around each small contour. However, all interior contours share common sides with adjacent contours but which are twice traversed in opposite directions yielding no net line integral contribution, as illustrated in Figure 1-23. Only those contours with a side on the open boundary L have a nonzero contribution. The total result of adding the contributions for all the contours is Stokes' theorem, which converts the line integral over the bounding contour L of the outer edge to a surface integral over any area S bounded by the contour

$$\oint_{L} \mathbf{A} \cdot \mathbf{dl} = \int_{S} (\nabla \times \mathbf{A}) \cdot \mathbf{dS}$$
(25)

Note that there are an infinite number of surfaces that are bounded by the same contour L. Stokes' theorem of (25) is satisfied for all these surfaces.

## **EXAMPLE 1-7 STOKES' THEOREM**

Verify Stokes' theorem of (25) for the circular bounding contour in the xy plane shown in Figure 1-24 with a vector

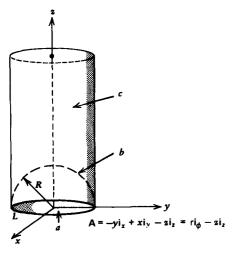


Figure 1-24 Stokes' theorem for the vector given in Example 1-7 can be applied to any surface that is bounded by the same contour L.

field

$$\mathbf{A} = -\mathbf{y}\mathbf{i}_{x} + \mathbf{x}\mathbf{i}_{y} - \mathbf{z}\mathbf{i}_{z} = \mathbf{r}\mathbf{i}_{\phi} - \mathbf{z}\mathbf{i}_{z}$$

Check the result for the (a) flat circular surface in the xy plane, (b) for the hemispherical surface bounded by the contour, and (c) for the cylindrical surface bounded by the contour.

### SOLUTION

For the contour shown

$$\mathbf{dl} = R \ d\phi \ \mathbf{i}_{\phi}$$

so that

$$\mathbf{A} \cdot \mathbf{dl} = R^2 \, d\phi$$

where on L, r = R. Then the circulation is

$$C = \oint_{L} \mathbf{A} \cdot \mathbf{dl} = \int_{0}^{2\pi} R^{2} d\phi = 2\pi R^{2}$$

The z component of A had no contribution because dl was entirely in the xy plane.

The curl of A is

$$\nabla \times \mathbf{A} = \mathbf{i}_z \left( \frac{\partial A_y}{\partial x} - \frac{\partial A_z}{\partial y} \right) = 2\mathbf{i}_z$$

(a) For the circular area in the plane of the contour, we have that

$$\int_{\mathcal{S}} (\nabla \times \mathbf{A}) \cdot \mathbf{dS} = 2 \int_{\mathcal{S}} dS_z = 2 \pi R^2$$

which agrees with the line integral result.

(b) For the hemispherical surface

$$\int_{S} (\nabla \times \mathbf{A}) \cdot \mathbf{dS} = \int_{\theta=0}^{\pi/2} \int_{\phi=0}^{2\pi} 2\mathbf{i}_{z} \cdot \mathbf{i}_{r} R^{2} \sin \theta \, d\theta \, d\phi$$

From Table 1-2 we use the dot product relation

$$\mathbf{i}_z \cdot \mathbf{i}_r = \cos \theta$$

which again gives the circulation as

$$C = \int_{\theta=0}^{\pi/2} \int_{\phi=0}^{2\pi} R^2 \sin 2\theta \, d\theta \, d\phi = -2\pi R^2 \frac{\cos 2\theta}{2} \Big|_{\theta=0}^{\pi/2} = 2\pi R^2$$

(c) Similarly, for the cylindrical surface, we only obtain nonzero contributions to the surface integral at the upper circular area that is perpendicular to  $\nabla \times \mathbf{A}$ . The integral is then the same as part (a) as  $\nabla \times \mathbf{A}$  is independent of z.

### 1-5-4 Some Useful Vector Identities

The curl, divergence, and gradient operations have some simple but useful properties that are used throughout the text.

#### (a) The Curl of the Gradient is Zero $[\nabla \times (\nabla f) = 0]$

We integrate the normal component of the vector  $\nabla \times (\nabla f)$ over a surface and use Stokes' theorem

$$\int_{S} \nabla \times (\nabla f) \cdot \mathbf{dS} = \oint_{L} \nabla f \cdot \mathbf{dI} = 0$$
 (26)

where the zero result is obtained from Section 1-3-3, that the line integral of the gradient of a function around a closed path is zero. Since the equality is true for any surface, the vector coefficient of **dS** in (26) must be zero

$$\nabla \times (\nabla f) = 0$$

The identity is also easily proved by direct computation using the determinantal relation in Section 1-5-1 defining the curl operation:

$$\nabla \times (\nabla f) = \det \begin{vmatrix} \mathbf{i}_{x} & \mathbf{i}_{y} & \mathbf{i}_{z} \\ \frac{\partial}{\partial x} & \frac{\partial}{\partial y} & \frac{\partial}{\partial z} \\ \frac{\partial}{\partial x} & \frac{\partial}{\partial y} & \frac{\partial}{\partial z} \end{vmatrix}$$
$$= \mathbf{i}_{x} \left( \frac{\partial^{2} f}{\partial y \partial z} - \frac{\partial^{2} f}{\partial z \partial y} \right) + \mathbf{i}_{y} \left( \frac{\partial^{2} f}{\partial z \partial x} - \frac{\partial^{2} f}{\partial x \partial z} \right) + \mathbf{i}_{z} \left( \frac{\partial^{2} f}{\partial x \partial y} - \frac{\partial^{2} f}{\partial y \partial x} \right) = 0$$
(28)

Each bracketed term in (28) is zero because the order of differentiation does not matter.

(b) The Divergence of the Curl of a Vector is Zero  $[\nabla \cdot (\nabla \times A) = 0]$ 

One might be tempted to apply the divergence theorem to the surface integral in Stokes' theorem of (25). However, the divergence theorem requires a closed surface while Stokes' theorem is true in general for an open surface. Stokes' theorem for a closed surface requires the contour L to shrink to zero giving a zero result for the line integral. The divergence theorem applied to the closed surface with vector  $\nabla \times \mathbf{A}$ is then

$$\oint_{S} \nabla \times \mathbf{A} \cdot \mathbf{dS} = 0 \Rightarrow \int_{V} \nabla \cdot (\nabla \times \mathbf{A}) \, dV = 0 \Rightarrow \nabla \cdot (\nabla \times \mathbf{A}) = 0$$
(29)

which proves the identity because the volume is arbitrary.

More directly we can perform the required differentiations

$$\nabla \cdot (\nabla \times \mathbf{A}) = \frac{\partial}{\partial x} \left( \frac{\partial A_z}{\partial y} - \frac{\partial A_y}{\partial z} \right) + \frac{\partial}{\partial y} \left( \frac{\partial A_x}{\partial z} - \frac{\partial A_z}{\partial x} \right) + \frac{\partial}{\partial z} \left( \frac{\partial A_y}{\partial x} - \frac{\partial A_x}{\partial y} \right) = \left( \frac{\partial^2 A_z}{\partial x \partial y} - \frac{\partial^2 A_z}{\partial y \partial x} \right) + \left( \frac{\partial^2 A_x}{\partial y \partial z} - \frac{\partial^2 A_x}{\partial z \partial y} \right) + \left( \frac{\partial^2 A_y}{\partial z \partial x} - \frac{\partial^2 A_y}{\partial x \partial z} \right) = 0$$
(30)

where again the order of differentiation does not matter.

### PROBLEMS

Section 1-1

1. Find the area of a circle in the xy plane centered at the origin using:

(a) rectangular coordinates  $x^2 + y^2 = a^2$  (Hint:

$$\int \sqrt{a^2 - x^2} \, dx = \frac{1}{2} [x \sqrt{a^2 - x^2} + a^2 \sin^{-1}(x/a)])$$

(b) cylindrical coordinates r = a.

Which coordinate system is easier to use?

2. Find the volume of a sphere of radius R centered at the origin using:

(a) rectangular coordinates 
$$x^2 + y^2 + z^2 = R^2$$
 (Hint:  

$$\int \sqrt{a^2 - x^2} \, dx = \frac{1}{2} [x \sqrt{a^2 - x^2} + a^2 \sin^{-1} (x/a)])$$

(b) cylindrical coordinates  $r^2 + z^2 = R^2$ ;

(c) spherical coordinates r = R.

Which coordinate system is easiest?

Section 1-2

3. Given the three vectors

$$A = 3i_x + 2i_y - i_z$$
$$B = 3i_x - 4i_y - 5i_z$$
$$C = i_x - i_y + i_z$$

find the following:

- (a)  $\mathbf{A} \pm \mathbf{B}, \mathbf{B} \pm \mathbf{C}, \mathbf{A} \pm \mathbf{C}$
- (b)  $\mathbf{A} \cdot \mathbf{B}, \mathbf{B} \cdot \mathbf{C}, \mathbf{A} \cdot \mathbf{C}$
- (c)  $\mathbf{A} \times \mathbf{B}$ ,  $\mathbf{B} \times \mathbf{C}$ ,  $\mathbf{A} \times \mathbf{C}$
- (d)  $(\mathbf{A} \times \mathbf{B}) \cdot \mathbf{C}, \mathbf{A} \cdot (\mathbf{B} \times \mathbf{C})$  [Are they equal?]
- (e)  $\mathbf{A} \times (\mathbf{B} \times \mathbf{C})$ ,  $\mathbf{B}(\mathbf{A} \cdot \mathbf{C}) \mathbf{C}(\mathbf{A} \cdot \mathbf{B})$  [Are they equal?]
- (f) What is the angle between A and C and between B and A×C?
- 4. Given the sum and difference between two vectors,

$$\mathbf{A} + \mathbf{B} = -\mathbf{i}_{x} + 5\mathbf{i}_{y} - 4\mathbf{i}_{z}$$
$$\mathbf{A} - \mathbf{B} = 3\mathbf{i}_{x} - \mathbf{i}_{y} - 2\mathbf{i}_{z}$$

find the individual vectors A and B.

5. (a) Given two vectors A and B, show that the component of B parallel to A is

$$\mathbf{B}_{\parallel} = \frac{\mathbf{B} \cdot \mathbf{A}}{\mathbf{A} \cdot \mathbf{A}} \mathbf{A}$$

(**Hint**:  $\mathbf{B}_{\parallel} = \alpha \mathbf{A}$ . What is  $\alpha$ ?) (b) If the vectors are

$$\mathbf{A} = \mathbf{i}_{x} - 2\mathbf{i}_{y} + \mathbf{i}_{z}$$
$$\mathbf{B} = 3\mathbf{i}_{x} + 5\mathbf{i}_{y} - 5\mathbf{i}_{z}$$

what are the components of **B** parallel and perpendicular to  $\mathbf{A}$ ?

$$\mathbf{B} = \mathbf{B}_{\perp} + \mathbf{B}_{\parallel}$$

6. What are the angles between each of the following vectors:

$$A = 4i_x - 2i_y + 2i_z$$
$$B = -6i_x + 3i_y - 3i_z$$
$$C = i_x + 3i_y + i_z$$

7. Given the two vectors

$$\mathbf{A} = 3\mathbf{i}_{x} + 4\mathbf{i}_{y}$$
 and  $\mathbf{B} = 7\mathbf{i}_{x} - 24\mathbf{i}_{y}$ 

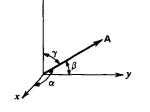
- (a) What is their dot product?
- (b) What is their cross product?
- (c) What is the angle  $\theta$  between the two vectors?

8. Given the vector

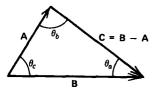
$$\mathbf{A} = \mathbf{A}_{\mathbf{x}}\mathbf{i}_{\mathbf{x}} + A_{\mathbf{y}}\mathbf{i}_{\mathbf{y}} + A_{\mathbf{z}}\mathbf{i}_{\mathbf{z}}$$

the directional cosines are defined as the cosines of the angles between A and each of the Cartesian coordinate axes. Find each of these directional cosines and show that

$$\cos^2\alpha + \cos^2\beta + \cos^2\gamma = 1$$



9. A triangle is formed by the three vectors A, B, and C = $\mathbf{B} - \mathbf{A}$ .



(a) Find the length of the vector **C** in terms of the lengths of **A** and **B** and the enclosed angle  $\theta_c$ . The result is known as the law of cosines. (Hint:  $\mathbf{C} \cdot \mathbf{C} = (\mathbf{B} - \mathbf{A}) \cdot (\mathbf{B} - \mathbf{A})$ .)

(b) For the same triangle, prove the law of sines:

$$\frac{\sin \theta_a}{A} = \frac{\sin \theta_b}{B} = \frac{\sin \theta_c}{C}$$

(Hint:  $\mathbf{B} \times \mathbf{A} = (\mathbf{C} + \mathbf{A}) \times \mathbf{A}$ .)

10. (a) Prove that the dot and cross can be interchanged in the scalar triple product

$$(\mathbf{A} \times \mathbf{B}) \cdot \mathbf{C} = (\mathbf{B} \times \mathbf{C}) \cdot \mathbf{A} = (\mathbf{C} \times \mathbf{A}) \cdot \mathbf{B}$$

(b) Show that this product gives the volume of a parallelepiped whose base is defined by the vectors **A** and **B** and whose height is given by **C**.

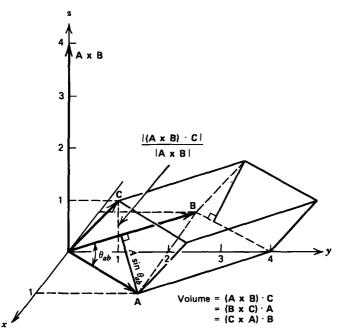
(c) If

$$\mathbf{A} = \mathbf{i}_x + 2\mathbf{i}_y, \quad \mathbf{B} = -\mathbf{i}_x + 2\mathbf{i}_y, \quad \mathbf{C} = \mathbf{i}_x + \mathbf{i}_z$$

verify the identities of (a) and find the volume of the parallelepiped formed by the vectors.

(d) Prove the vector triple product identity

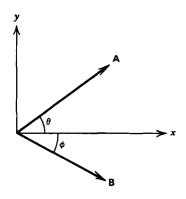




11. (a) Write the vectors **A** and **B** using Cartesian coordinates in terms of their angles  $\theta$  and  $\phi$  from the x axis.

(b) Using the results of (a) derive the trigonometric expansions

 $\sin(\theta + \phi) = \sin \theta \cos \phi + \sin \phi \cos \theta$  $\cos (\theta + \phi) = \cos \theta \cos \phi - \sin \theta \sin \phi$ 



### Section 1-3

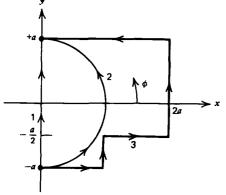
12. Find the gradient of each of the following functions where a and b are constants:

- (a)  $f = axz + bx^3y$
- (b)  $f = (a/r) \sin \phi + brz^2 \cos 3\phi$ (c)  $f = ar \cos \theta + (b/r^2) \sin \phi$

13. Evaluate the line integral of the gradient of the function

 $f = r \sin \phi$ 

over each of the contours shown.



Section 1-4 14. Find the divergence of the following vectors:

- (a)  $\mathbf{A} = x \mathbf{i}_x + y \mathbf{i}_y + z \mathbf{i}_z = r \mathbf{i}_r$ (b)  $\mathbf{A} = (xy^2z^3)[\mathbf{i}_x + \mathbf{i}_y + \mathbf{i}_z]$
- (c)  $\mathbf{A} = \mathbf{r} \cos \phi \mathbf{i}_r + [(z/r) \sin \phi] \mathbf{i}_z$
- (d)  $\mathbf{A} = r^2 \sin \theta \cos \phi [\mathbf{i}_r + \mathbf{i}_{\theta} + \mathbf{i}_{\phi}]$

15. Using the divergence theorem prove the following integral identities:

(a) 
$$\int_{V} \nabla f \, dV = \oint_{S} f \, \mathbf{dS}$$

(Hint: Let A = if, where i is any constant unit vector.)

- (b)  $\int_{\mathbf{V}} \nabla \times \mathbf{F} \, d\mathbf{V} = -\oint_{S} \mathbf{F} \times \mathbf{dS}$ (**Hint:** Let  $\mathbf{A} = \mathbf{i} \times \mathbf{F}$ .)
- (c) Using the results of (a) show that the normal vector integrated over a surface is zero:

$$\oint_{S} \mathbf{dS} = 0$$

- (d) Verify (c) for the case of a sphere of radius R. (Hint:  $\mathbf{i}_r = \sin \theta \cos \phi \mathbf{i}_x + \sin \theta \sin \phi \mathbf{i}_y + \cos \theta \mathbf{i}_z$ .
- 16. Using the divergence theorem prove Green's theorem

$$\oint_{S} [f \nabla g - g \nabla f] \cdot \mathbf{dS} = \int_{V} [f \nabla^{2} g - g \nabla^{2} f] \, dV$$

(**Hint:**  $\nabla \cdot (f \nabla g) = f \nabla^2 g + \nabla f \cdot \nabla g$ .)

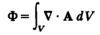
17. (a) Find the area element **dS** (magnitude and direction) on each of the four surfaces of the pyramidal figure shown.

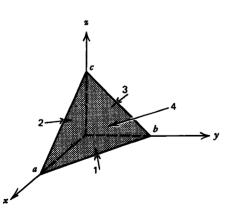
(b) Find the flux of the vector

$$\mathbf{A} = r\mathbf{i}_r = x\mathbf{i}_x + y\mathbf{i}_y + z\mathbf{i}_z$$

through the surface of (a).

(c) Verify the divergence theorem by also evaluating the flux as





Section 1-5 18. Find the curl of the following vectors: (a)  $\mathbf{A} = x^2 y \mathbf{i}_x + y^2 z \mathbf{i}_y + x y \mathbf{i}_z$ 

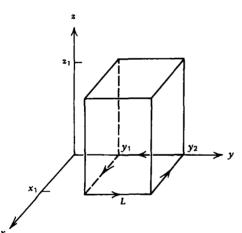
(b) 
$$\mathbf{A} = \mathbf{r} \cos \phi \mathbf{i}_z + \frac{z \sin \phi}{r} \mathbf{i}_r$$
  
(c)  $\mathbf{A} = r^2 \sin \theta \cos \phi \mathbf{i}_r + \frac{\cos \theta \sin \phi}{r^2} \mathbf{i}_{\theta}$ 

19. Using Stokes' theorem prove that

$$\oint_L f \, \mathbf{dl} = -\int_S \nabla f \times \mathbf{dS}$$

(Hint: Let A = if, where i is any constant unit vector.)

20. Verify Stokes' theorem for the rectangular bounding contour in the xy plane with a vector field



$$\mathbf{A} = (\mathbf{x} + a)(\mathbf{y} + b)(\mathbf{z} + c)\mathbf{i}_{\mathbf{x}}$$

Check the result for (a) a flat rectangular surface in the xy plane, and (b) for the rectangular cylinder.

21. Show that the order of differentiation for the mixed second derivative

$$\frac{\partial}{\partial x}\left(\frac{\partial f}{\partial y}\right) = \frac{\partial}{\partial y}\left(\frac{\partial f}{\partial x}\right)$$

does not matter for the function

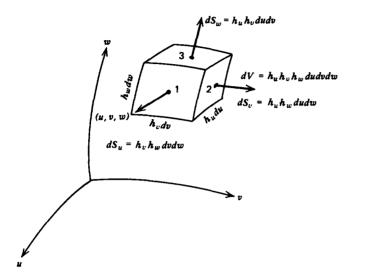
$$f = \frac{x^2 \ln y}{y}$$

22. Some of the unit vectors in cylindrical and spherical coordinates change direction in space and thus, unlike Cartesian unit vectors, are not constant vectors. This means that spatial derivatives of these unit vectors are generally nonzero. Find the divergence and curl of all the unit vectors.

**45** 

23. A general right-handed orthogonal curvilinear coordinate system is described by variables (u, v, w), where

$$\mathbf{i}_u \times \mathbf{i}_v = \mathbf{i}_w$$



Since the incremental coordinate quantities du, dv, and dw do not necessarily have units of length, the differential length elements must be multiplied by coefficients that generally are a function of u, v, and w:

$$dL_u = h_u \, du, \quad dL_v = h_v \, dv, \quad dL_w = h_w \, dw$$

(a) What are the h coefficients for the Cartesian, cylindrical, and spherical coordinate systems?

(b) What is the gradient of any function f(u, v, w)?

(c) What is the area of each surface and the volume of a differential size volume element in the (u, v, w) space?

(d) What are the curl and divergence of the vector

$$\mathbf{A} = A_u \mathbf{i}_u + A_v \mathbf{i}_v + A_w \mathbf{i}_w?$$

(e) What is the scalar Laplacian  $\nabla^2 f = \nabla \cdot (\nabla f)$ ?

(f) Check your results of (b)-(e) for the three basic coordinate systems.

24. Prove the following vector identities:

- (a)  $\nabla(fg) = f \nabla g + g \nabla f$
- (b)  $\nabla (\mathbf{A} \cdot \mathbf{B}) = (\mathbf{A} \cdot \nabla)\mathbf{B} + (\mathbf{B} \cdot \nabla)\mathbf{A} + \mathbf{A} \times (\nabla \times \mathbf{B}) + \mathbf{B} \times (\nabla \times \mathbf{A})$
- (c)  $\nabla \cdot (f\mathbf{A}) = f \nabla \cdot \mathbf{A} + (\mathbf{A} \cdot \nabla) f$
- (d)  $\nabla \cdot (\mathbf{A} \times \mathbf{B}) = \mathbf{B} \cdot (\nabla \times \mathbf{A}) \mathbf{A} \cdot (\nabla \times \mathbf{B})$
- (e)  $\nabla \times (\mathbf{A} \times \mathbf{B}) = \mathbf{A}(\nabla \cdot \mathbf{B}) \mathbf{B}(\nabla \cdot \mathbf{A}) + (\mathbf{B} \cdot \nabla)\mathbf{A} (\mathbf{A} \cdot \nabla)\mathbf{B}$

(f) 
$$\nabla \times (f\mathbf{A}) = \nabla f \times \mathbf{A} + f \nabla \times \mathbf{A}$$

(g) 
$$(\nabla \times \mathbf{A}) \times \mathbf{A} = (\mathbf{A} \cdot \nabla)\mathbf{A} - \frac{1}{2}\nabla(\mathbf{A} \cdot \mathbf{A})$$

(h)  $\nabla \times (\nabla \times \mathbf{A}) = \nabla (\nabla \cdot \mathbf{A}) - \nabla^2 \mathbf{A}$ 

25. Two points have Cartesian coordinates (1, 2, -1) and (2, -3, 1).

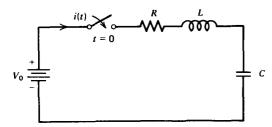
(a) What is the distance between these two points?

(b) What is the unit vector along the line joining the two points?

(c) Find a unit vector in the xy plane perpendicular to the unit vector found in (b).

## Miscellaneous

26. A series RLC circuit offers a good review in solving linear, constant coefficient ordinary differential equations. A step voltage  $V_0$  is applied to the initially unexcited circuit at t = 0.



- (a) Write a single differential equation for the current.
- (b) Guess an exponential solution of the form

$$i(t) = \hat{I}e^s$$

and find the natural frequencies of the circuit.

(c) What are the initial conditions? What are the steadystate voltages across each element?

(d) Write and sketch the solution for i(t) when

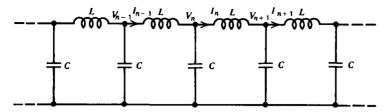
$$\left(\frac{R}{2L}\right)^2 < \frac{1}{LC}, \quad \left(\frac{R}{2L}\right)^2 = \frac{1}{LC}, \quad \left(\frac{R}{2L}\right)^2 > \frac{1}{LC}$$

(e) What is the voltage across each element?

(f) After the circuit has reached the steady state, the terminal voltage is instantly short circuited. What is the short circuit current?

27. Many times in this text we consider systems composed of repetitive sequences of a basic building block. Such discrete element systems are described by difference equations. Consider a distributed series inductance-shunt capacitance system excited by a sinusoidal frequency  $\omega$  so that the voltage and current in the *n*th loop vary as

$$i_n = \operatorname{Re}(I_n e^{j\omega t}); \quad v_n = \operatorname{Re}(V_n e^{j\omega t})$$



(a) By writing Kirchoff's voltage law for the *n*th loop, show that the current obeys the difference equation

$$I_{n+1} - \left(2 - \frac{\omega^2}{\omega_0^2}\right) I_n + I_{n-1} = 0$$

What is  $\omega_0^2$ ?

(b) Just as exponential solutions satisfy linear constant coefficient differential equations, power-law solutions satisfy linear constant coefficient difference equations

$$I_n = \hat{I}\lambda^n$$

What values of  $\lambda$  satisfy (a)?

(c) The general solution to (a) is a linear combination of all the possible solutions. The circuit ladder that has N nodes is excited in the zeroth loop by a current source

$$i_0 = \operatorname{Re}\left(I_0 e^{\mu \omega t}\right)$$

Find the general expression for current  $i_n$  and voltage  $v_n$  for any loop when the last loop N is either open  $(I_N = 0)$  or short circuited  $(V_N = 0)$ . (**Hint:**  $a + \sqrt{a^2 - 1} = 1/(a - \sqrt{a^2 - 1})$ 

(d) What are the natural frequencies of the system when the last loop is either open or short circuited? (**Hint:**  $(1)^{1/(2N)} = e^{j2\pi r/2N}$ , r = 1, 2, 3, ..., 2N.)

# Resource: Ò|^&d[{ æ\*}^c3&ÁØ&\åÁ/@{[¦^KóDÁÚ¦[à|^{ ÂÛ[|çã]\*Á0E]]¦[æ&@ ⊤æ\`•Ázæ@;

The following may not correspond to a particular course on MIT OpenCourseWare, but has been provided by the author as an individual learning resource.

For information about citing these materials or our Terms of Use, visit: http://ocw.mit.edu/terms.